

Investor Presentation

Disclosures

INVESTMENTS ARE NOT FDIC INSURED INVESTMENTS DO NOT HAVE BANK GUARANTEE INVESTMENTS MAY LOSE VALUE INCLUDING PRINCIPAL

- "Securities offered in the Innovation Index Fund, LLC (the "Fund") involve a high degree of risk. Investors in the Fund should not invest unless they have substantial financial resources and are prepared to lose their entire investment. For a more detailed discussion of the risks associated with this investment, please see the Fund's offering memorandum dated December 15, 2007.
- Historical results of the Innovation Index, as described in this presentation and other marketing materials prepared by the Fund, do not guarantee future performance."

REFER TO PPM FOR FULL DISCLOSURES

Introduction

Innovation Index Group - IIG is an exclusive investment management company focused on systematically identifying, tracking and investing in the most innovative publicly traded companies in North America – collectively called the **Innovation Index**.

Innovation Index

The Innovation Index introduced in December 2006 is a weighted stock price index of the Top 20 Innovators in North America

Invest With Confidence

- 1. Our superior performance
- 2. Our founding principles
- 3. Our innovative approach
- 4. Our one-to-one relationship

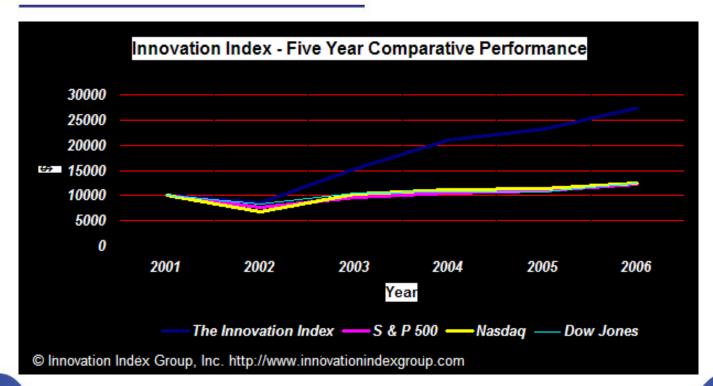
Our Performance

- The Innovation Index has returned 174% gross return over the last five years (2002-2006)
- Annual average of 34.8% gross return

		2001	2002	2003	2004	2005	2006
The Innovation Index		\$10,000	\$8,613	\$15,295	\$20,977	\$23,218	\$27,351
S & P 500	^GSPC	\$10,000	\$7,663	\$9,685	\$10,556	\$10,873	\$12,354
Nasdaq	^IXIC	\$10,000	\$6,847	\$10,272	\$11,154	\$11,307	\$12,384
Dow Jones	^DJI	\$10,000	\$8,324	\$10,431	\$10,760	\$10,694	\$12,436
© Innovation Index Group, Inc. http://www.innovationindexgroup.com							

Past Performance Does Not Guarantee Future Results

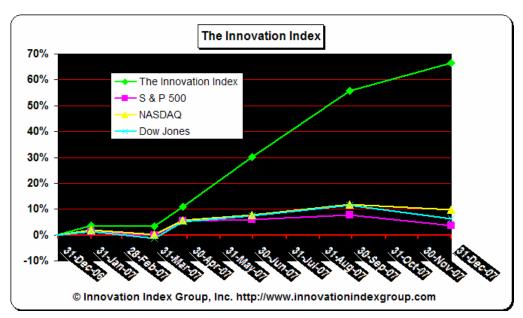
Five Year Performance



Past Performance Does Not Guarantee Future Results

2007 Performance

- The Innovation Index returned 66% gross return
- The major indices returned less than 10%



Founding Principles

 Top Innovators who have demonstrated a solid history of innovations, revenue and earnings growth are most likely to produce the highest stock market returns in the future

Founding Principles

- We believe in the **long-term investing principles** of *Benjamin Graham* and *Warren Buffett*
- We thoroughly analyze the companies that we invest in including their innovations, financials, management, markets, customers & competition using exhaustive market research
- We hand pick the Top 20 Innovators for our investments
- This rigorous process has produced winning results for our investors in the long term

Top 20 Innovators - 2007

The Top 20 Innovators	Ticker	Dec 29, 2006	Dec 31, 2007	2007 %	2006 %				
3M Company	MMM	77.44	84.32	9%	3%				
Amazon.com, Inc.	AMZN	39.46	92.64	135%					
America Movil	AMX	45.22	61.39	36%	56%				
Apple Inc.	AAPL	84.84	198.08	133%	18%				
Cisco Systems, Inc.	CSCO	27.33	27.07	-1%	60%				
Dell Inc.	DELL	25.09	24.51	-2%	-16%				
eBay Inc.	EBAY	30.07	33.19	10%	-30%				
General Electric Co.	GE	37.21	37.07	0%	9%				
Google Inc.	GOOG	460.48	691.48	50%	11%				
Hewlett-Packard Co.	HPQ	41.19	50.48	23%	45%				
Intel Corporation	INTC	20.14	26.66	32%	-17%				
IBM	IBM	96.86	108.10	12%	20%				
Microsoft Corporation	MSFT	29.76	35.60	20%	16%				
Research In Motion Limited	RIMM	42.59	113.40	166%	94%				
Southwest Airlines Co.	LUV	15.32	12.20	-20%	-7%				
Starbucks Corporation	SBUX	35.42	20.47	-42%	18%				
Target Corp.	TGT	56.94	50.00	-12%	5%				
The Proctor & Gamble Company	PG	63.96	73.42	15%	13%				
Wal-Mart Stores, Inc.	WMT	46.18	47.53	3%	0%				
Yahoo! Inc.	YHOO	25.54	23.26	-9%	-35%				
The Innovation Index		65.05	108.27	66%	18.01%				
S & P 500	^GSPC	1,418.30	1,468.36	4%	13.62%				
NASDAQ	^IXIC	2,415.29	2,652.28	10%	9.52%				
Dow Jones	^DJI	12,463.15	13,264.82	6%	16.29%				
© Innovation Index Group, Inc. http://www.innovationindexgroup.com									

Past Performance Does Not Guarantee Future Results

www.InnovationIndexGroup.com

Top 20 Innovators - 2008

3M Company - (NYSE: MMM)

Amazon.com, Inc. - (NASDAQ: AMZN)

America Movil - (NYSE: AMX) Apple Inc. - (NASDAQ: AAPL)

AT&T Inc. - (NYSE: T)

Best Buy Co., Inc. - (NYSE: BBY)

Cisco Systems, Inc. - (NASDAQ: CSCO)

Costco Wholesale Corporation - (NASDAQ: COST)

eBay Inc. - (NASDAQ: EBAY)

General Electric Co. - (NYSE: GE)

Google Inc. - (NASDAQ: GOOG)

Hewlett-Packard Co. - (NYSE: HPQ)

Intel Corporation - (NYSE: INTC)

International Business Machines Corp. - (NYSE: IBM)

Merck & Co., Inc. - (NYSE: MRK)

McDonald's Corporation (NYSE: MCD)

Microsoft Corporation - (NASDAQ: MSFT)

NIKE, Inc. - (NYSE: NKE)

Research In Motion Limited - (NASDAQ: RIMM)
The Proctor & Gamble Company - (NYSE: PG)

Innovative Approach

- Investments are limited to the crème de la crème
 Top 20 Innovators who are innovation leaders in their respective markets
- Top 20 Innovators must also have demonstrated a superior history of revenue and earnings growth – annual revenue of at least \$2 billion and market cap of at least \$10 billion
- 3. 90% capital for Long-term Investment in each Innovator and weighted based on set criteria.
- 4. 10% capital for Short-term investment in each Innovator or index, and can be either buy or short

Innovative Management

- IIG takes zero management fee on the principal for each Investor's capital. No asset fees, No load fees.
- Investor receives the entire investment profit when the Innovation Index performance is equal or less than S & P 500 (quarterly)
- Investor receives additional 65% of investment profit of the difference between the Innovation Index and S & P 500 (when Innovation Index exceeds S & P 500)
- IIG only charges for Buy and Sell transactions. This is usually \$9.99 or less.

IIG Relationship

- IIG builds a one-to-one relationship with You, our Investor
- IIG invests in The Innovation Index on behalf of You, our Investor
- IIG invests our Investor's capital according to our innovative approach
- Our Investor is provided monthly reports on their investments in the Innovation Index
- Our Investor can liquidate their investment anytime by providing IIG a written request (quarterly preferred)

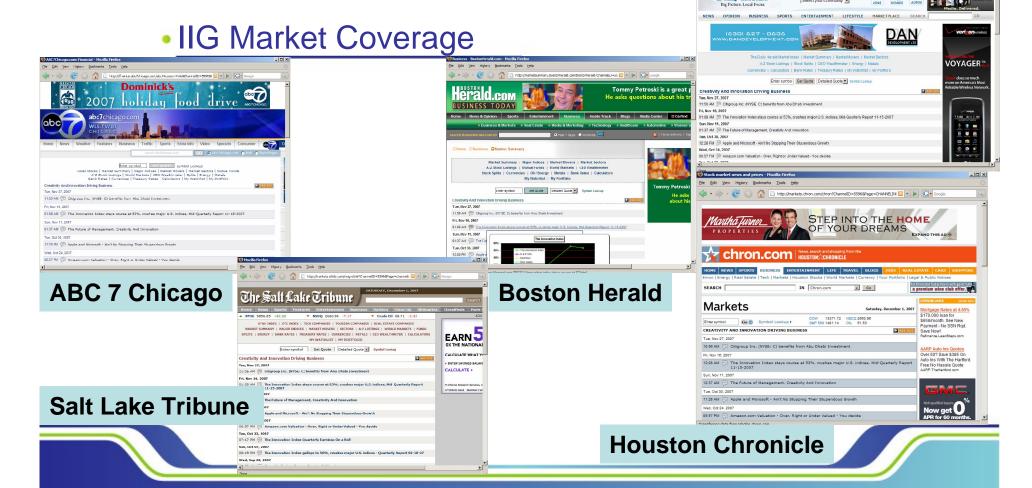
IIG Trusted Partners

- Our online brokerage partner is E*Trade
 - Your investments are secured
- Our banking partner is Bank of America
- Membership with Irvine Chamber of Commerce and Better Business Bureau
- Membership with Dean's Leadership Circle, The Paul Merage School of Business, University of California, Irvine

•WHY IIG?

- 1. Our superior performance
- 2. Our founding principles
- 3. Our innovative approach
- 4. Our one-to-one relationship





Contact IIG

Phone: 949-852-3534

• Fax: 949-861-9320

Email: info@InnovationIndexGroup.com

• Online: www.lnnovationIndexGroup.com

Address: 2600 Michelson Drive, Suite 1700, Irvine, CA

Thank You

