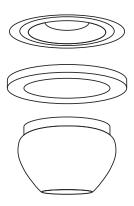
## Ten minutes ago this was a recessed light.





### Install in three easy steps without an electrician.

- Simply install the locking ring around any recessed light, using fasteners provided.
- 2. Attach the decorative trim to the shade.
- 3. Place trim in locking ring and secure with screw.

#### **US PATENT PENDING**

Imagine being able to turn a dated hallway or lobby into a gallery of art glass lights. re•cesso<sup>™</sup> offers exclusive collections of dramatic art glass or hand-formed resin pieces that are designed to be installed over existing recessed lights, without touching the wiring. This virtually eliminates downtime as regular engineering crews, taking only minutes per light, can handle installation.

re•cesso is committed to the environment. We work with all our artists and manufacturers, located here in America, to use recycled and recyclable materials whenever possible. Also, every time one of our pieces is installed, it gives that fixture new life and keeps it out of a landfill.

The style and color diversity of our blown artisan glass, slumped glass or hand-painted, hand-poured resin pieces provide a broad range of applications– including those challenging spaces that demand a low-profile solution.

See our inspiring styles on these pages, or visit www.recessolights.com.





re.cesso transforms recessed lights into works of art.

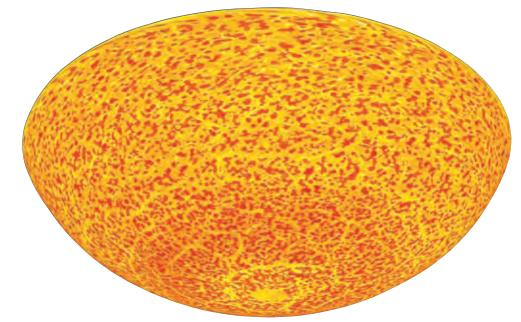


#### **Rob Adamson Signature Collection**





For over 40 years, Rob Adamson has pursued a love of handblown glass. His vision of glassmaking has created a highly successful studio and training ground for young artists in the Pacific Northwest. re-cesso is proud to offer a dramatic collection of three inverted dome shapes from Rob. In addition to creating these pieces for us, Rob is also overseeing all of our glass production to assure consistent quality and color.

Hardware is available in standard finishes.



- A. AMBER METAL | MODELS BG201/BG202 Size: 13.5" bowl/16" bowl Color: Amber Bronze, includes real slivers of metal that react to the heat when blown to create a distinctive and individual pattern.
- B. CRACKLE | MODELS BG211/BG212 Size: 13.5" bowl/16" bowl Color: Amber with a crackle finish creates a completely unique pattern in each piece. Shown above.
- C. IVORY LEAF | MODELS BG221/BG222 Size: 13.5" bowl/16" bowl Color: Warm Ivory with layers of silver leaf create a natural, leafy look to the finish.







S

AS


# re.cesso

#### **Blown Glass Collection**

Hand-blown by artisans in the Pacific Northwest, our broad range of beautiful glass pieces add dramatic color and style to what was before merely light.

Hardware is available in standard finishes. Matching wall sconces available.

- A. CAPELLO | MODEL BG100 Size: 16" H x 10" DIA. Shown in Red Mix.
- **B. COPPA** | MODEL BG110 Size: 7.5" H X 10" DIA. Shown in Butterscotch.
- C. INVERTO | MODEL BG120 Size: 6" H X 10" DIA. (inverts to 4" DIA.) Shown in Cobalt Mix.
- D. CAMPANA | MODEL BG130 Size: 5" H x 10" DIA. Shown in Red.









re.cesso



#### **Chuck Franklin Signature Collection**



Chuck Franklin has been a leading glass artist since 1974 when he opened his studio in Portland, Oregon. Awarded the Lifetime Achievement Award by the Art Glass Association, Chuck has a national reputation in stained and leaded glass, and beveled glass windows, light fixtures and skylights. re-cesso is pleased that we can offer his artistry and expertise in a special collection of our fused glass pieces.

Arcs come with coordinating glass side diffusers. Hardware is available in standard finishes.

- A. DICHRO ARC | MODEL FG300 Size: 16" L X 12" W Color: a mix of blues with dichronic squares Shown above.
- B. SQUARES ARC | MODEL FG310 Size: 16" L X 12" W Color: white and cream with black squares
- C. ASIAN MODERN ARC | MODEL FG320 Size: 16" L X 12" W Color: neutrals, rich reds
- D. FUSED SQUARE | MODEL F410 Size: 11.5" square Color: Reed, custom colors/patterns available










#### **Neapolitan Collection**


As luscious as a combination of your favorite ice creams, these beautiful fused glass pieces feature creamy neutrals that add warmth and artistic beauty to any space.


All pieces come with coordinating glass side diffusers. Hardware is available in standard finishes.



- A. SINGLE LINE ARC | MODEL FG200 Size: 16" L X 12" W Color: caramel neutrals
- B. DOUBLE LINE ARC | MODEL FG210 Size: 16" L X 12" W Color: gold neutrals
- C. CIRCLES ARC | MODEL FG220 Size: 16" L X 12" W Color: caramel mix
- D. WAVES ARC | MODEL FG230 Size: 16" L X 12" W Color: caramel neutrals Shown above.











#### **Valore Collection**

This collection of fused glass pieces allows you to add the impact of art glass with a splash of bold color. All pieces come with coordinating glass side diffusers. Coordinating wall sconces available.

2006

Hardware is available in standard finishes.



# re.cesso

#### **Eco-Inlay Resin Collection**

We're excited to offer this innovative collection made using 3 form's Ecoresin, which contains at least 40% recycled content. This unique collection features natural material inlays such as silk, thatch, and grasses. As an added benefit, pieces made with this resin resist breaking, making them an excellent choice in demanding applications like hotels, lodges and other high-traffic hallways.

Available in 12 standard inlays. Custom solid colors and inlays available. Arc comes with coordinating glass side diffusers. Hardware is available in standard finishes.



#### **Poured Resin Collection**

Add the illuminated feel of wood or stone to your environment with these hand-painted, poured resin pieces that are inspired by the beauty of nature. They are also available in pure colors and metallic laminates.

A white diffuser is offered with or without 4" downlight center hole. Hardware is available in standard finishes. Coordinating wall sconces available.



Α.

- A. HAND-PAINTED CYLINDER | MODELS PR101/PR102/PR103 Sizes: 11"/13.5"/20" DIA. Finishes: 12 wood tone and stone hand-painted finishes Shown in Dark Reed.
  - B. PURE COLOR CYLINDER | MODELS PR111/PR112/PR113 Sizes: 11"/13.5"/20" DIA. Colors: wide variety of full-colored resin Shown in Warm Orange.
- C. LAMINATED CYLINDER | MODELS PR121/PR122/PR123 Sizes: 11"/13.5"/20" DIA. Finishes: Silver (6001), Gold (6002) Custom colored laminates available. Shown in Gold.
- D. HAND-PAINTED DOME | MODEL PR131 Size: 15" DIA. Finishes: 12 wood tone and stone hand-painted finishes Shown in Alabaster Beige.





#### **Formed Resin Collection**

re-cesso offers this unique luminary collection that uses state-of-the-art acrylic, polycarbonate, and polyester resins. This collection, in both Rain and Textured Resin, is available in single colors, natural tones and a wide range of custom colors.

Arc comes with coordinating glass side diffusers. Hardware is available in standard finishes. Coordinating wall sconces available.



- A. TEXTURED RESIN ARC | MODEL TR100 Size: 16" L X 12" W Colors: Sahara Sand, Mocha Shown in Sahara Sand.
- B. TEXTURED RESIN SQUARE | MODEL TR110 Size: 11.5" square Colors: Sahara Sand, Mocha Shown in Mocha.







- C. RAIN ARC | MODEL RR200 Size: 16" L X 12" W Colors: Gold, Red Shown in Red.
- D. RAIN SQUARE | MODEL RR210 Size: 11.5" square Colors: Gold, Red Shown in Gold.



#### **Featherlight Resin Collection**

Α.

This series takes advantage of a unique resin that allows artisans to pour a thinner, lighterweight piece that is gently formed into arc and square shapes. Soft colors are available along with custom color selections. They are available in a range of interesting patterns.

Arc comes with coordinating glass side diffusers.





SIN

Ш

Ľ

С


FORM

- A. FEATHERLIGHT ARC | MODEL LR300 Size: 16" L X 12" W Colors: Green Leaf; White Leaf; Palms; White Mesh Shown in Green Leaf.
- B. FEATHERLIGHT SQUARE | MODEL LR310 Size: 16" L X 12" W Colors: Green Leaf; White Leaf; Palms; White Mesh Shown in Palms.

#### **Coordinating Sconces**

To give you the ability to carry the art glass or resin theme throughout your project, including hallways, bathrooms and other spaces, we're providing sconces that complement specific collections.

Hardware is available in standard finishes.




- A. BLOWN GLASS SCONCE | MODEL SC410 Size: 15" total height Complements Capello, Coppa, Inverto and Campana glass pieces.
- B. PURE COLOR RESIN SCONCE | MODEL SC411 Size: 15" total height Complements Pure Color resin cylinders.
- C. HAND-PAINTED RESIN SCONCE | MODEL SC412 Size: 15" total height Complements hand-painted wood or stone resin pieces.
- D. TALL ARC SCONCE | MODEL SC413 Size: 15" H x 8" W Available in all fused glass and most resin colors and finishes.
- E. WIDE ARC SCONCE | MODEL SC414

Size: 9" H x 10" w Available in all fused glass and most resin colors and finishes.



#### **Blown Glass**



AMBER

RED






ഗ സ 010 Ū

re.cesso

YELLOW MIX 1003






RED MIX





COBALT MIX 1005

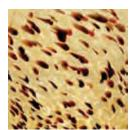


**BUTTERSCOTCH 1006** 



1009

AMBER WINDOWS



OLIVE 1012 GRANITE






СОРРА MODEL BG110



INVERTO MODEL BG120



CAMPANA MODEL BG130



COBALT SWIRL 1007



TABAC MIX 1010



**GREEN SWIRL** 1008



YELLOW GRANITE

### **Eco-Inlay**



WHITE OAK



STRUCTURED 3004 BAMBOO



FOSSIL LEAF 3007 SPADE



LATTICE BUFF 3002





CONNECTIONS 3008 PURE



BULBE WHITE 3011



ഗ

OLOR

Ū

re.cesso

THATCH





HOLLYWOOD 3009 SILVER







**ECO-INLAY ARC** MODEL ER100



ECO-INLAY SQUARE MODEL ER110

## Poured Resin | HAND-PAINTED



4002 ALABASTER WHITE



HONEY ONYX 4005 LIGHT



4008

GOAT SKIN





ALABASTER 4003 BEIGE



HONEY ONYX 4004 DARK



HAND-PAINTED CYLINDER MODEL PR101 MODEL PR102 MODEL PR103



HAND-PAINTED DOME MODEL PR131



BAMBOO

PARCHMENT

DARK REED









4012



BIRCH







4007

ഗ സ OLO Ū

#### Poured Resin | PURE COLOR



WARM GREY 5007

DUSTY BLUE

5008



COLORS

re.cesso

PURE COLOR CYLINDER MODEL PR111 MODEL PR112 MODEL PR113

All products are designed by re-cesso lights. US Patent Pending

#### PLEASE NOTE:

re-cesso products are made by glass and resin artists and are individually created. Small blemishes, bubbles and variations in the color of the glass and resin are a normal and desired result of the handcrafting processes.

Standard colors selection are suggested, but custom colors and finishes are encouraged.



www.recessolights.com

13501 100th Avenue NE, #524 Kirkland, WA 98034 877.357.6127 sales@recessolights.com



www.recessolights.com

13501 100th Avenue NE, #524 Kirkland, WA 98034 877.357.6127 sales@recessolights.com

All products are designed by re-cesso lights. US Patent Pending

We reserve the right to change design, materials and finishes. Different minimums apply for both standard and custom orders. Contact your sales representative for more information.

© 2009 Brighter Ideas, LLC re•cesso is a trademark of Brighter Ideas, LLC

