

Acoustical Surfaces, Inc.

SOUNDPROOFING, ACOUSTICS, NOISE & VIBRATION CONTROL SPECIALISTS

123 Columbia Court North • Suite 201 • Chaska, MN 55318 (952) 448-5300 • Fax (952) 448-2613 • (800) 448-0121

Email: sales@acousticalsurfaces.com
Visit our Website: www.acousticalsurfaces.com

We Identify and S.T.O.P. Your Noise Problems

Coat of Silence

Spray-On Sound Reducing Coating

Introducing Coat of Silence – the easy to use, spray on coating for all your interior sound reduction projects.

- As Simple as Applying Paint
- One Person Process
- Consistency in Performance
- High Degree of Sound Reduction
- Reduce Noise Transmission
- Cost Effective
- Class A Fire Retardant
- Mold, Mildew and Water-Resistant

The Coat of Silence sound reduction system is applied using a 2-step application process of two layers of "resilient" base coat followed by a "mass building" finish coat. By increasing mass while imparting reflective and absorptive properties, Coat of Silence reduces s ound transmission through walls and ceilings. The Coat of Silence base coat layer retains resiliency over time and the durable finish coat is ready for the paint or wall covering of your choice.

The Coat of Silence brings a two step system that can be sprayed onto any existing surface or with new construction. A new proven soundproofing solution that keeps the noise out, the cost and labor down. Applications include hospitals, hotels, schools, condos, apartments, home media rooms, offices, retail centers, construction and many more.

STC RATING: Can increase room/partition by 3-7 points depending on room construction and application methods.

COLOR: White

DENSITY:

DRY CONTENT:

Base Coat – 9.45 \pm 0.2 lbs/gal Finish Coat – 9.85 \pm 0.2 lbs/gal

Base Coat TNV - 64.28% (62 \pm 2) Finish Coat TNV - 61.61% (62 \pm 2)

CLEANING & DILUTION: Water

APPLICATION: Sprayed

APPLY TEMPERATURE: Between 50°F and 90°F

SPRAY NOZZLE SPECIFICATIONS: A 317 tip is recommended

COVERAGE:

Base Coat – One gallon covers approximately 100 sq ft Finish Coat – One gallon covers approximately 100 sq ft

Example: A job requiring 500 sq ft of coverage would require 10 gallons

of product, 5 base coat and 5 finish coat.

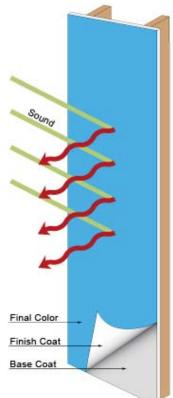
LENGTH OF STORAGE: Original, unopened containers may be stored up to 12 months. Open, unused material should be disposed of after a 6 month paried.

a 6-month period.

FLAMMABILITY: Flame Spread: 15; Smoke Developed: 10.

Continued on next page...





Soundproofing Products • Sonex™ Ceiling & Wall Panels • Sound Control Curtains • Equipment Enclosures • Acoustical Baffles & Banners • Solid Wood & Veneer Acoustical Ceiling & Wall Systems • Professional Audio Acoustics • Vibration & Damping Control • Fire Retardant Acoustics • Hearing Protection • Moisture & Impact Resistant Products • Floor Impact Noise Reduction • Sound Absorbers • Noise Barriers • Fabric Wrapped Wall Panels • Acoustical Foam (Egg Crate) • Acoustical Sealants & Adhesives • Outdoor Noise Control • Assistive Listening Devices • OSHA, FDA, ADA Compliance • On-Site Acoustical Analysis • Acoustical Design & Consulting • Large Inventory • Fast Shipment • No Project too Large or Small • Major Credit Cards Accepted



Acoustical Surfaces, Inc.

SOUNDPROOFING, ACOUSTICS, NOISE & VIBRATION CONTROL SPECIALISTS

123 Columbia Court North • Suite 201 • Chaska, MN 55318 (952) 448-5300 • Fax (952) 448-2613 • (800) 448-0121

Email: <u>sales@acousticalsurfaces.com</u>
Visit our Website: <u>www.acousticalsurfaces.com</u>

We Identify and S.T.O.P. Your Noise Problem

Easy to Use:

The Coat of Silence sound reduction system is applied using a 2-step application process of 2 layers of "resilient" base coat followed by 2 layers of "mass building" finish coat to reach an ideal thickness of 25-35 mils. We recommend only those with commercial/airless spray application experience, or painting/coatings professional, attempt to apply this product.

Step One: After priming your surface, two coats of Base Coat is recommended for best sound reduction results.

- Because of the product thickness, stir thoroughly with drill or paddle.
- Because a membrane is created, spray an ample coat without running.
- To effectively achieve thickness of product, do a vertical and horizontal pass for each layer.
- For best performance, wait 20-40 minutes between layers, or until product is dry.

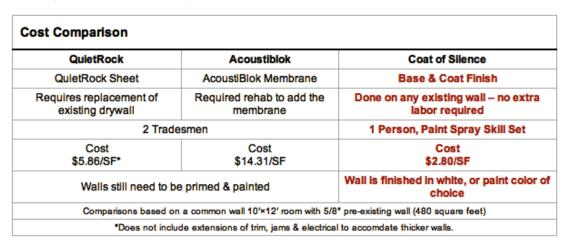


- Because of product thickness, stir thoroughly with drill or paddle.
- Apply an even coat to ensure a consistent finished surface.
- To effectively achieve thickness of product, do a vertical and horizontal pass for each layer.
- For best performance, wait 20-40 minutes between layers, or until product is dry.

Application: An airless sprayer with a 317 tip and 1,800 to 2,400 psi is recommended. Be sure to clean the sprayer using soap and water within 30 minutes (after last use) or the material will begin to set inside the sprayer.

Please Note: the dampening ability of the material is not affected by application method.

Clean Up: Clean up can be done with soap and warm water.



Continued on next page...



Acoustical Surfaces, Inc.

SOUNDPROOFING, ACOUSTICS, NOISE & VIBRATION CONTROL SPE

123 Columbia Court North • Suite 201 • Chaska, MN 55318 (952) 448-5300 • Fax (952) 448-2613 • (800) 448-0121

Email: sales@acousticalsurfaces.com Visit our Website: www.acousticalsurfaces.com

We Identify and S.T.O.P. Your Noise Problem

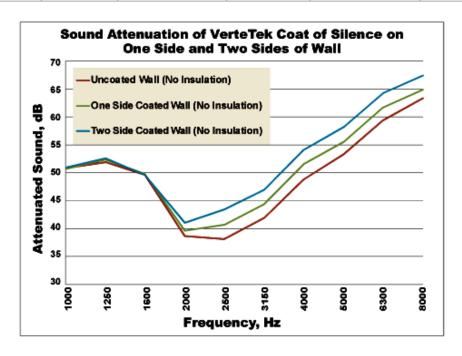
Significant Sound Reduction:

With the Coat of Silence two coat process, mid range sounds become contained. Common noise is greatly reduced. We have reached an industry high – even the test labs were a buzz. To date, no other sound reduction solution can deliver with the consistency of Coat of Silence. Manufactured at the same high quality as major paint manufacturers.

Our patent-pending Coat of Silence resilient layer (base coat) is scientifically formulated to increase the STC rating of a room/partition by 3-7 points depending on the room construction and application methods. The base coat forms nano membranes that create sound absorbing and sound deflecting barriers. Our Finish Coat has the same sound deflecting formula to complete the sound reduction system.

No other sound reduction process offers such results with so little work. It's tested in accordance with ASTM E90-09 and E413-04 as well as UL tested. Underwriter Laboratory has been testing products and helping to define standards for more than 75 years and they evaluate more than 19,000 types of products, components, materials and systems a year. With these testing standards, you know Coat of Silence silences the competition, as well as the room.

Frequency (Hz)	Uncoated Wall	One Side Coated Wall	Improvement of	Two Side Coated Wall	Improvement of
125	20.6	23.3	2.7	23.4	2.8
3150	38.1	40.7	2.6	43.4	5.3
4000	41.9	44.4	2.5	46.9	5.0
5000	48.8	51.5	2.7	54.1	5.3
6300	53.3	55.5	2.2	58.2	4.9
5000	59.4	61.7	2.3	64.3	4.9



[•] Soundproofing Products • Sonex™ Ceiling & Wall Panels • Sound Control Curtains • Equipment Enclosures • Acoustical Baffles & Banners • Solid Wood & Veneer Acoustical Ceiling & Wall Systems • Professional Audio Acoustics • Vibration & Damping Control • Fire Retardant Acoustics • Hearing Protection • Moisture & Impact Resistant Products • Floor Impact Noise Reduction

Sound Absorbers
 Noise Barriers
 Fabric Wrapped Wall Panels
 Acoustical Foam (Egg Crate)
 Acoustical Sealants
 Adhesives
 Outdoor Noise Control
 Assistive Listening Devices

[•] OSHA, FDA, ADA Compliance • On-Site Acoustical Analysis • Acoustical Design & Consulting • Large Inventory • Fast Shipment • No Project too Large or Small • Major Credit Cards Accepted