



The platform runs on all in-market smartphones and tablets.



More than a million consumers have purchased a WAGmob app for on-the-go learning.









1.Tutorials





PRONOUNS

INTRODUCTION

NOUNS

PRONOUNS

ADJECTIVES

PREPOSITION AND CUNJUNCTION

USE OF PREPOSITIONS

COMMON ERRORS

PUNCTUATIONS

VERBS & ADVERBS

WORDS TO REMEMBER

TENSES

ACTIVE AND PASSIVE VOICE

MODALS

PRONOUN

- · A Pronoun is used in place of a noun.
- A pronoun has an antecedent:
 A specific noun for which the pronoun is "filling in"
- · Refers to something already mentioned in another sentence or piece of text
- Example:

James is a good boy. He runs every day.

SUBJECT PRONOUN

- Serves as the subject of the sentence:
- I went to the store.
- He walks to school every day.

RULES TO REMEMBER

- A pronoun must agree with the noun it refers to.
- · If the noun is singular, use a singular pronoun
- If the noun is plural, use a plural pronoun
- If the noun is feminine, use a feminine pronoun
- If the noun is masculine, use a masculine pronoun
- Example:

My plane was late; it had been delayed.

All planes were late. They had been delayed.

Tom sold his car because he didn't need it anymore.

The Smiths sold their car.

The car is losing its color.







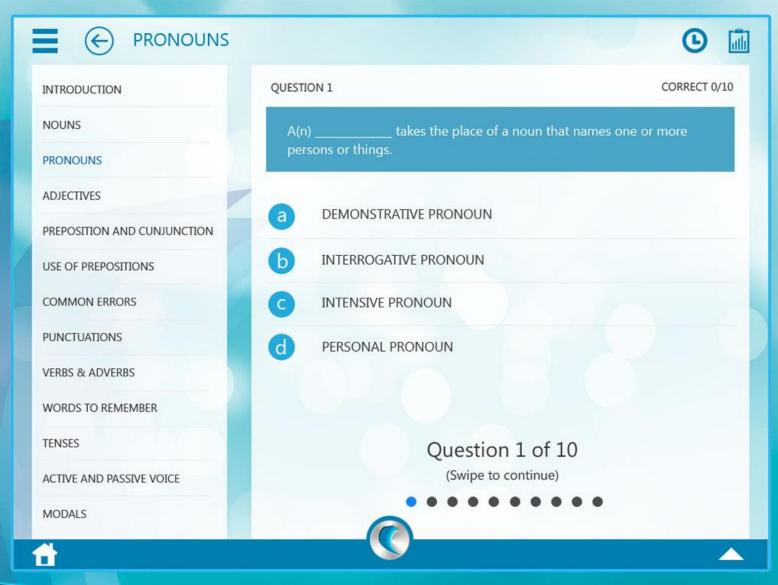








2.Quizzes















3.Flashcards





4. Videos





















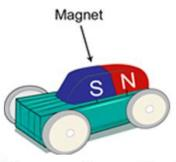




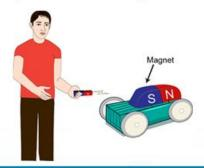
5.Labs (Step by Step instructions)



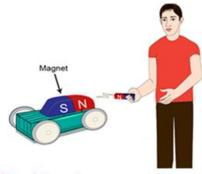
Step 1. Tape one of the bar magnets on the toy car in such a way that its north pole points to the back side and south pole points towards the front side of car.



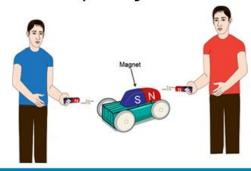
Step 3-Now, remove the magnet from behind the car. Take other magnet and hold it in front of the car at some distance from it in such a way that North Pole of magnet faces the car



Step 2. Place the car on the floor. Take another magnet and hold it behind the car with its north pole facing the car and at some distance from it.



Step 4-Now give one magnet to your friend and let him stand in front of the car, holding the magnet in his hands with its north pole facing the car.

















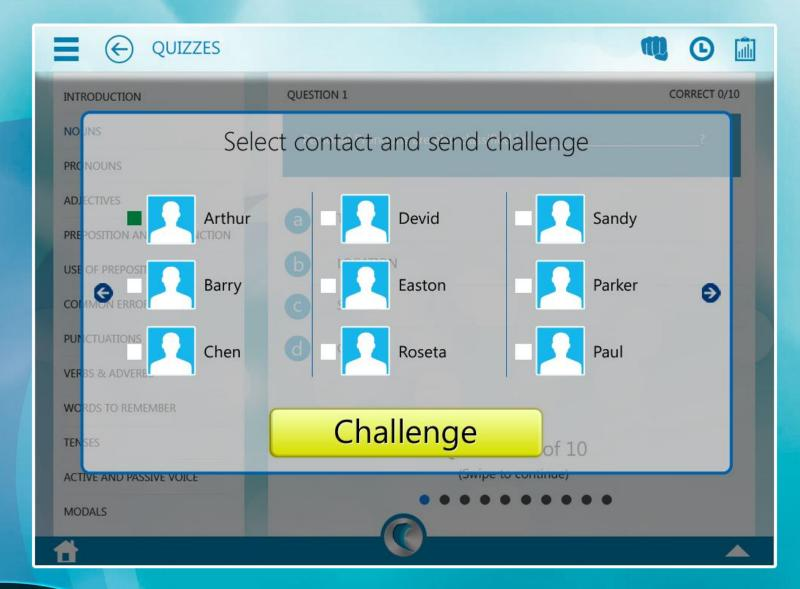


6.Games (Quiz and memory challenge)



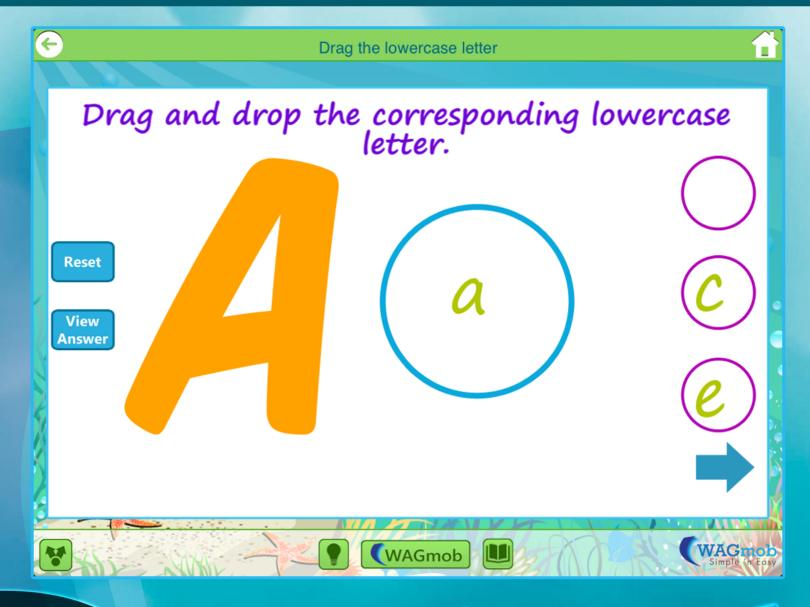


6.Games (Quiz and Memory challenge)



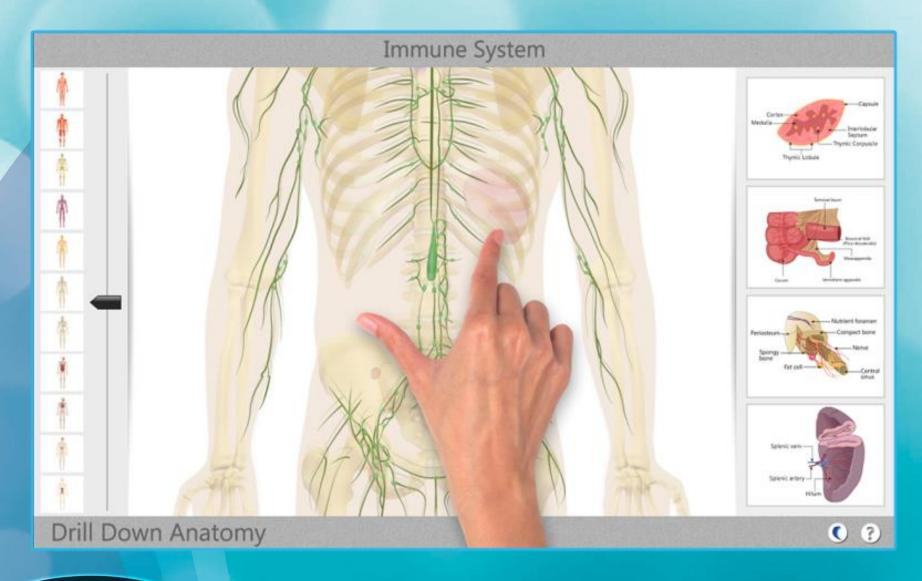


7.Activity Zone A: Drag and Drop





7. Activity Zone B: Pinch and Zoom





7. Activity Zone C: Draw and Label



Draw & Learn Anatomy











Learn







































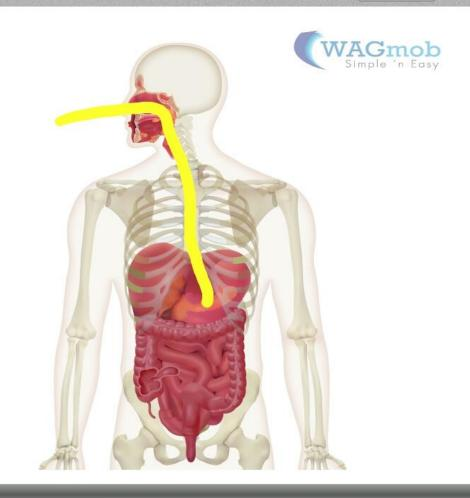




7. Activity Zone D: Animation

View Answer

Animation showing the movement of food through the Digestive System.





























The platform runs on all of below:



Apple: iPhone, iPad, iBook, Mac



Windows: Smartphone, Tablet, PC



Samsung Android: Apps and Learning Hub eBooks



Google Android: Apps and eBooks



The platform runs on all of below:



Amazon Android: Kindle fire Apps



Barnes and noble Android: nook Apps



Black Berry: Apps for Smartphone and Tablet.



Web browsers: IE, Firefox, Safari



eReaders: Kindle and nook









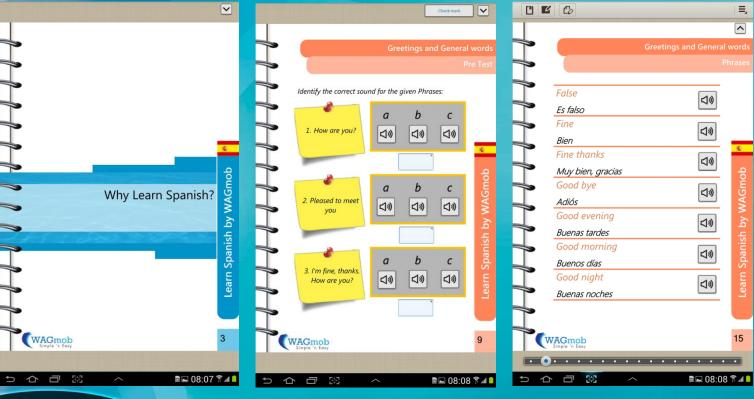




Enhanced eBooks for Samsung Learning Hub



300+ Books15 Different Languages





WAGmob iBooks

- Rich and colorful design
- Innovation using HTML5 widgets
- Interactive quizzes and image galleries
- Video and audio integration



Human Body Anatomy

