

## Market Vista™: Q3 2013 – Preview Deck

July-September 2013

Everest Group

MARKET VISTA<sup>TM</sup>

## Our research offerings for global services

#### **Subscription information**

- The full report is included in the following subscription(s)
  - Market Vista<sup>TM</sup>
- In addition to published research, a subscription may include analyst inquiry, data cuts, and other services
- If you want to learn whether your organization has a subscription agreement or request information on pricing and subscription options, please contact us:

#### **Corporate Headquarters**

Office: +1-214-451-3000 info@everestgrp.com

#### **European Headquarters**

Office: +44-207-129-1318 unitedkingdom@everestgrp.com

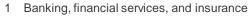
#### Market Vista<sup>TM</sup>

Global services tracking across functions, sourcing models, locations, and service providers – industry tracking reports also available

BFSI <sup>1</sup> information technology	PricePoint™
BFSI <sup>1</sup> business process	Finance & accounting
Healthcare information technology	Procurement
Information technology	Human resources
Cloud Vista <sup>™</sup>	Recruitment process
Global sourcing	Contact center
Locations Insider™	Transaction Intelligence

#### **Custom research capabilities**

- Benchmarking | Pricing, delivery model, skill portfolio
- Peer analysis | Scope, sourcing models, locations
- Locations | Cost, skills, sustainability, portfolio plus a tracking tool
- Tracking services | Service providers, locations, risk
- Other | Market intelligence, service provider capabilities, technologies, contract assessment





## **Table of contents**

- Product overview
- Illustrative contents



## The increasing complexity of the outsourcing market has amplified the risk exposure for companies

#### Factors driving increased risk

**Vendor and model proliferation** Multiple service providers and business models

#### Large span of functions

Typically combination of many IT, BPO and some KPO services

#### Increasing scope

Significant proportion of operations now in low cost locations

#### Global delivery chain

Services often delivered from multiple locations with diverse risk footprint

#### Dynamic economies

Most delivery locations are emerging economies going through rapid change

#### **Examples of risks**

#### Regulatory risk

Ensuring compliance with regulatory guidelines in source and destination countries across service providers

#### **Business case risk**

Managing wage inflation without affecting quality of service

#### **Performance risk**

Managing quality of service delivery, attrition, knowledge retention

#### Data security and

intellectual property risk Implementing measures to safeguard data and intellectual property

#### **Concentration risk**

**Business continuity risk** 

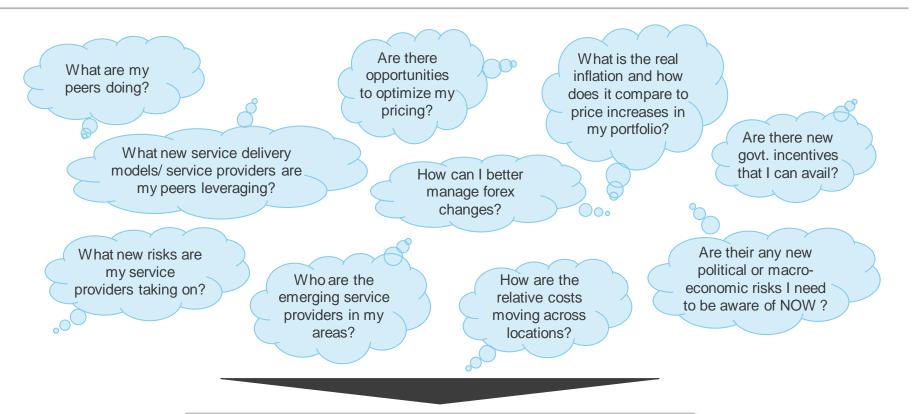
**Currency risk** 

...

Most large companies have capabilities in global risk management. However, the level and type of risk exposure that is emerging from the globalization of services is unprecedented



# Sourcing leaders are being asked to manage risks associated with global sourcing and support the delivery of transformational results



#### Key decisions that Sourcing managers need to support

- Comparison with peers
- Location risk management
- service provider selection and optimization
- Design of new deals
- Price benchmarking and contract renewals



# Market Vista provides continuously updated facts and analysis <u>every quarter</u> to enable effective management of global services portfolios

#### Each quarterly Market Vista report captures developments across three key areas













#### **Market overview**

- Outsourcing transactions trends
  - Transaction analysis By function, geography, deal size and duration, etc.
  - Transaction analysis by industry verticals (more details in Industry Trends reports)
  - Listing of major IT/BPO outsourcing deals
  - Large offshore deals
- Analysis of GICs
  - New GIC set-ups, divestures
  - Plans for GIC set-ups and expansion

#### Location trends and risks

- Key location developments
- Establishment of new offshore centers, expansion of existing centers, plans of establishment and expansion of centers
- Risk dashboard capturing key current and emerging risks
  - Geo-political / economic changes
  - Government initiatives
- Quarterly focus Fact-base on European locations
  - Sustainability of arbitrage
  - Operating costs, inflation rates, and currency trends across key cities

#### **Service provider developments**

- Key developments among 20 leading global service providers
  - Financial performance
  - Transaction activity
  - Changes in delivery footprint
  - M&A and alliance activity
- Detailed profiles for each player capturing key developments across dimensions



#### Additional Market Vista deliverables

## Global Location Insights newsletter



E-newsletter published every two months

every year

- Recent topics included
  - Nearshore value proposition
  - Healthcare BPO in Philippines
  - Service providers' locationrelated plans
  - China's offshore maturity
  - Buyer's offshoring plans



- Annually updated location database
- Key location stats (operating cost, attrition, market activity, wage inflation) for 23 major cities across IT and BP services

#### **Market Vista Primers**



- Published every quarter
- Recent topics included
  - GIC landscape in Costa Rica
  - Global Locations Compass –
     Brazil
  - Global sourcing trends in U.S.
     Mortgage industry
  - Contact center service providers in Latin America



## **Table of contents**

- Product overview
- Illustrative contents



## Each section of the quarterly report comprises 30+ pages of insight and data

Illustrative Table of Contents (page 1 of 2)

#### **Topic**

#### Section I A: Trend analysis – Outsourcing, offshoring, and GICs

- Outsourcing transactions analysis
- Outsourcing transaction trends by time period
- Offshore transactions analysis
- GIC developments

#### Section I B: Data snapshots

- Major deals signed in the quarter
- List of mega deals signed in the quarter
- Examples of very large deals signed in the quarter
- Examples of large deals signed in the quarter
- Analysis of outsourcing transactions by buyer revenue
- List of new GIC announcements in the quarter
- List of GICs with announcements for expansion in the quarter
- List of GIC divestures in the quarter

#### **Section II A: Trend analysis**

- Risk and opportunity dashboard
- Risk and opportunity analysis

#### Section II B: Focus geography

- Arbitrage sustainability
- Operating costs
- Operating cost inflation
- Currency trends



## Each section of the quarterly report comprises 30+ pages of insight and data

Illustrative Table of Contents (page 2 of 2)

#### **Topic**

#### Section II C: Data snapshots

- Market activity: Delivery centers established in the quarter
- Market activity: Delivery centers planned in the quarter
- Market activity: Expansion announcements in the quarter
- Regional developments: Geopolitical, macroeconomic environment
- Regional developments: Leading economic indicators
- Regional developments: Investment environment

#### Section III A: Trend analysis – Key developments across service providers

- Service provider developments overview
- Analysis of service provider developments

#### Section III B: Data snapshots – Details of key developments and profiles by service providers

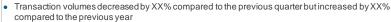
- Recent M&A activity by service providers
- Recent alliances and partnerships forged by service providers
- Locations
- Key market developments



## **Section I - Market section | Overview**

## Captures outsourcing transactions trends, GIC developments with an emphasis on large size contracts

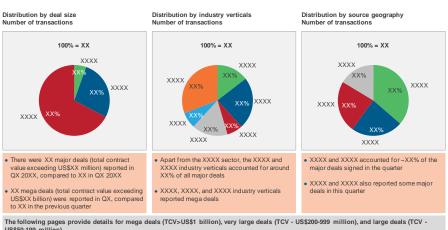
#### 



Captive activity remained similar compared to previous quarters, with XX new announcements

#### GIC set-ups | By region Europe: XX captive set-ups XXXX opened its shared business Rest of Asia: XX captive set-ups service center in XXXX XXXX opened its new BPO center XXXX opened its new R&D facility in in XXXX XXXX opened an R&D facility in XXXX XXXX opened its new center in XXXX Middle Fast and Africa: XX captive set-ups · XXXX opened its first regional support center in XXXX XX opened its new customer service center in XXXX Latin America: XX captive set-India: XXXX captive set-ups XXXX opened a new shared XXXX opened an R&D center in XXXX services center in XXXX XXXX opened a new R&D center in XXXX XXXX opened a new R&D center in XXXX

#### Major deals in the quarter



#### List of mega deals signed in the quarter

<b>Mega deals (TC</b> Number	V >= US\$1 billion	)		
XX	XX	XX	XX	XX
QX Year Y-1	QX+1 Year Y-1 (	QX+2 Year Y-1	QX+3 Year Y-1	QX Year Y

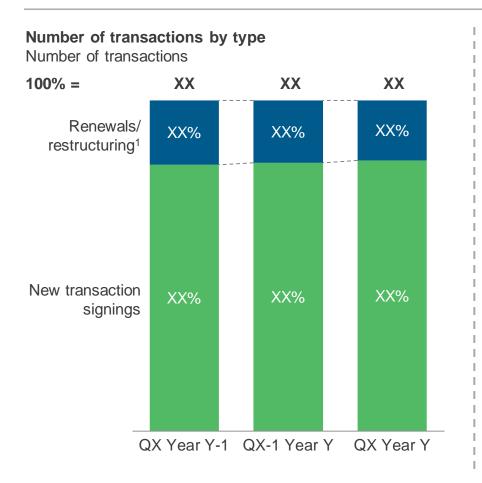
List of	mega	deals	signed

	Functiona	t duration	(US\$ million)	Service provider	Industry vertical	Buyer
udes ever 15 peges	Inch	XXXX	XXXX	XXXX	XXXX	Buyer 1
udes over 15 pages data tables across		XX	XXXX	XXXX	XXXX	Buyer 2
sactions, GICs and nancial services	tran	XAV	XXXX	XXXX	XXXX	Buyer3
nanciai services	/ II					



## Outsourcing transactions analysis | By deal type

Profiles the share of renewed/restructured deals compared to the previous quarter and the same quarter of the previous year



Major outsourcing transactions reaching the end of their contract duration over the next few months

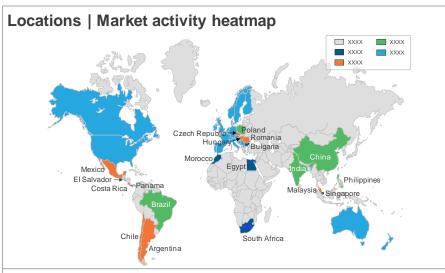
Buyer	Service provider	Function scope
Buyer 1	XXXX	XXXX
Buyer 2	XXXX	XXXX
Buyer 3	XXXX	XXXX
Buyer 4	XXXX	XXXX
Buyer 5	XXXX	XXXX

1 Instances where the scope of existing contract was extended or expanded Source: Everest Group Transaction Intelligence Database



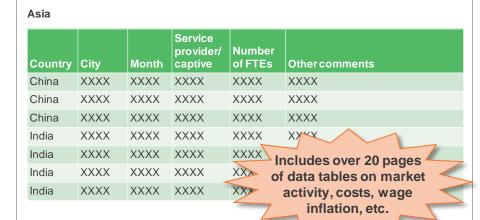
## **Section II - Locations section | Overview**

### Key developments and emerging risks and opportunities across locations





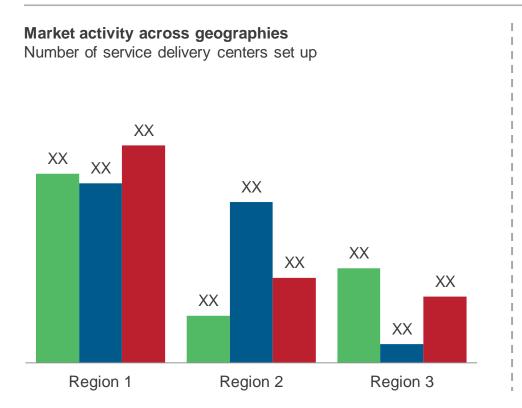
#### Locations | Focus geography Operating cost per FTE for IT services US\$'000s/perannum XXXXXX XX XX City 1 City 2 City 3 City 4 City 5 City 6 City 7 Operating cost per FTE for BPO services US\$'000s/perannum XX XXXX XXXX City 1 City 2 City 3 City 4 City 5 City 6 City 7

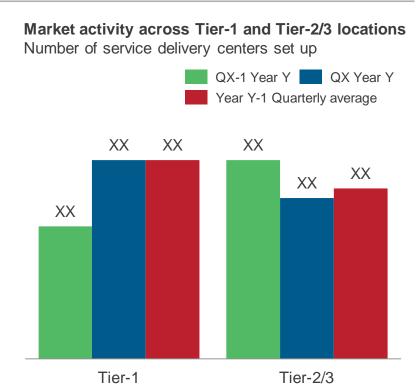




## **Locations | Market activity index**

Analyzes trends in activity across regions; also compares activity in tier-1 cities and tier-2/3 cities





- XX delivery centers were set up during the quarter, XXXX than previous quarter
- Although location activity increased significantly in XXXX and XXXX, the number of delivery centers established in XXXX decreased to a XX-month low
- Though players set up centers in both tier-1 and tier-2/3 locations, there was XXXX activity in tier-XX locations



Source: Everest Group (2013)

## Section II - Locations section | Illustrative output

Each quarterly report will cover a deep-dive on a specific geography/ theme

#### Locations | Focus geography **Locations | Regional developments** Key developments Projected sustainability of labor arbitrage ITO SERVICES Number of years Asia · China -- XXXX Base scenario - Most Pessimistic scenario -Optimistic scenario -- XXXX higher operating cost probable operating cost Lower operating cost - XXXX Source/destination inflation and currency inflation and currency inflation and currency countries appreciation appreciation appreciation • India -U.S.-XXXX XX XX XX - XXXX - XXXX U.S.-XXXX XX XX XX - XXXX U.S.-XXXX XX XX XX Thailand -- XXXX **BPO SERVICES** - XXXX Eastern Estonia – Base scenario - Most Pessimistic scenario -Optimistic scenario -Europe - XXXX probable operating cost higher operating cost Lower operating cost Source/destination inflation and currency inflation and currency inflation and currency • Hungary -- XXXX U.S.-XXXX XX XX XX Poland – U.S.-XXXX XX XX XX - XXXX U.S.-XXXX XX XX XX- XXXX Locations | Regional developments Locations | Focus geography Annual change in real estate rentals (grade A) Key developments Percentage Sri Lanka – Asia - XXXX City 1 - XXXX XXXX XXXX India – City 2 - XXXX - XXXX XXXX XXXX Africa Egypt – City 3 X% - XXXX - XXXX - XXXX XXXX City 4 - XXXX XXXX



City 5

-X%

City 7

XXXX

XXXX

XXXX

Includes a deep-dive on

emerging locations

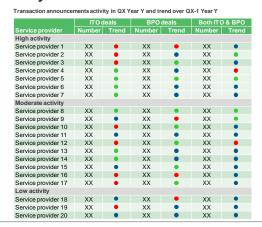
covering costs, inflation,

currency trends, etc.

## Section III - Service provider developments | Overview

Profiles developments across 20 leading service providers, highlighting key implications for sourcing managers

## Service provider developments analysis | Transaction activity





#### Service provider developments analysis | M&A and alliances Alliances by service provider category M&A by service provider category Number of acquisitions Number of alliances XX XX XX Offshore-centric XX service providers Offshore-centric service providers Traditional global Traditional global XX service providers XX service providers QX-1 Year Y QX Year Y QX-1 Year Y QX Year Y XXXX XXXX

## Service provider developments | Market Vista Index of service providers

This section focuses on the key developments for the above service providers across various



dimensions indicated on the next page



#### Key market developments

Recent tran	saction activity						
Buyer name	9	Announ date		estimate million) Dura	tion (years) Services		
Buyer 1		XXXX	XXX	XXXX	AO, FAO, HRO	, and	
Buyer 2		XXXX	XXX	XXXX	( AO		
Buyer 3		XXXX	XXX	XXXX	( AO		
Buyer 4		XXXX	XXX	XXXX	( AO		
Buyer 5		XXXX	XXX	XXXX	( AO		
Buyer 6		XXXX	XXX	XXXX	( AO		
Buyer 7		XXXX	XXX	XXXX	AO and F.	AO	
Buyer 8		XXXX	XXX	XXXX	( IO		
Buyer 9		XXXX	XXX	XXXX	( AO		
Buyer 10		XXXX	XXXX	XXXX	CC and in	dustry-	
Buyer 11		XXXX	XXXX	Inc	ludes over		
Location fo	otprint					bloc	
Location	Status	Employees	Description	40 pages of data tables			
XXXX	New center (Planned)	XXXX	• XXXX • XXXX	on M&A, new delivery			
XXXX	New center	XXXX	• XXXX		centers, management		

changes, etc.



## Service provider developments analysis | Ratings summary

Service provider	New deals	Location changes	M&A and alliance activity	Overall rating			
Traditional global service providers							
Service provider 1							
Service provider 2							
Service provider 3							
Service provider 4							
Service provider 5							
Service provider 6							
Service provider 7							
Service provider 8							
Service provider 9							
Service provider 10							
Service provider 11							

Elimited activity Wilderate activity Thigh activity								
Service provider	New deals	Location changes	M&A and alliance activity	Overall rating				
Offshore-cen	Offshore-centric service providers							
Service provider 12								
Service provider 13								
Service provider 14								
Service provider 15								
Service provider 16								
Service provider 17								
Service provider 18								
Service provider 19								
Service provider 20								

Limited activity Moderate activity High activity

Source: Everest Group (2013)



## Market Vista encompasses a suite of offerings

Multiple delivery formats allow Global Sourcing Managers to access information in a way that supports the decision-making process

Market Vista offering	Description	Standard subscription access (annual)	Premium subscription access (annual)
Quarterly Report	Quarterly report with in-depth coverage of transaction, location, and service provider trends	✓	✓
Primer	Quarterly brief of expert perspectives on emerging market trends (e.g., new pricing models)	✓	✓
Location database	Annually updated database of location stats (e.g., cost, attrition, inflation rates) for 23 major cities	✓	✓
Locations insights e-newsletter	Bi-monthly Global Location Insights e-newsletter containing detailed country and region info	✓	✓
Exclusive webinars	Exclusive quarterly webinars with stakeholders in the subscriber organization on key market trends and developments highlighted in Market Vista research		✓
Analyst consultation	10 hours of analyst access per year for personalized insights and additional perspectives		<b>✓</b>



# Trends reports complement Market Vista quarterly reports by providing in-depth coverage of global sourcing across industry verticals and regions



#### Market Vista Buyer Geography Trends reports

#### **Regions tracked**

- United States and Canada
- Europe
- Rest of the World (RoW), including Asia Pacific (APAC), Latin America (LATAM), and Middle East & Africa (MEA)

#### **Market Vista Industry Trends reports**

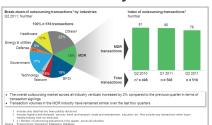
#### Industries tracked

- Banking, Financial Services, & Insurance (BFSI)
- Manufacturing, Distribution, and Retail (MDR)
- Energy & Utilities (E&U)

- Healthcare
- Technology
- Telecom
- Public Sector
- Travel & Hospitality

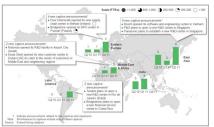
#### 30+ pages of analysis on each industry vertical/region every quarter

## Outsourcing transaction activity



- Trends in transaction volumes, contract values, and momentum
- Events with industry impact

## GIC set-up and expansion activity




- GIC set-ups, expansions, and divestures
- Analysis of buyers, locations, and scope of work offshored

#### **Processes and models**



- Process-level and subprocess-level transaction trends
- Emerging opportunity areas

## Service provider trends and developments



- Service provider performance (transactions, market shares)
- Significant deals signed by leading enterprises



### **Appendix: Additional research recommendations**

The following documents are recommended for additional insight into the topic covered in this report. The recommended documents either provide additional details on the topic or complementary content that may be of interest:

- 1. Market Vista: Q2 2013 (EGR-2013-8-R-0907); 2013. This report summarizes the key trends and developments for Q2 2013 in the global offshoring and outsourcing market
- 2. Industry Trends reports: Trends for Q2 2013. These reports provide industry-specific data, developments, and insights that enable global sourcing managers to navigate through the complexity, and make clear, effective decisions, contextualized and suited to their specific industry. These reports provides a deep-dive into the transaction activity, GIC developments, service provider market share, and key outsourcing transactions specific to the industry. Industries covered include: Banking, Financial Services, and Insurance (BFSI); Manufacturing, Distribution, and Retail (MDR); Energy & Utilities (E&U); Healthcare; Technology; Telecom; Public Sector; and Travel and Hospitality
- 3. Buyer Geography Trends reports: Trends for Q2 2013. These reports provide data, developments, and insights on outsourcing and offshoring trends for a particular buyer geography/region. These reports provide the research and analysis that enable users to navigate through complexity and make clear, effective decisions suited to their focus region. These reports provide detailed information on transaction activities, Global In-house Center (GIC) developments, service providers' market shares, and key outsourcing transactions specific to particular regions. Regions covered include: U.S. and Canada; Europe; and Rest of the World

For more information on this and other research published by Everest Group, please contact us:

**H Karthik**, Vice President – Global Sourcing: Salil Dani, Practice Director:

**Anurag Srivastava**, Practice Director:

salil.dani@everestgrp.com anurag.srivastava@everestgrp.com

h.karthik@everestgrp.com

#### **Everest Group**

Two Galleria Tower 13455 Noel Road, Suite 2100

Dallas, TX 75240

+1-214-451-3110 Phone: info@everestgrp.com E-mail:







#### At a glance

- With a fact-based approach driving outcomes, Everest Group counsels organizations with complex challenges related to the use and delivery of the next generation of global services
- Through its practical consulting, original research, and industry resource services, Everest Group helps clients maximize value from delivery strategies, talent and sourcing models, technologies, and management approaches
- Established in 1991, Everest Group serves users of global services, providers of services, country organizations, and private equity firms in six continents across all industry categories

#### **Dallas (Headquarters)**

info@everestgrp.com +1-214-451-3000

#### New York

info@everestgrp.com +1-646-805-4000

#### **Toronto**

canada@everestgrp.com +1-647-557-3475

#### London

unitedkingdom@everestgrp.com +44-207-129-1318

#### Delhi

india@everestgrp.com +91-124-284-1000

#### Stay connected

#### **Websites**



www.everestgrp.com research.everestgrp.com

#### **Twitter**



@EverestGroup

@Everest Cloud

#### **Blogs**



www.sherpasinblueshirts.com www.gainingaltitudeinthecloud.com