

WEB-TM Web Comfort Energy Manager

Integrated Energy Management

APPLICATIONS:

Web Comfort is suitable for renovation, upgrade and new construction projects.

- Commercial Offices
- Educational Facilities
- Worship Facilities
- Research Facilities
- Retail Locations
- Hospitality & Restaurants

FEATURES:

- Remote monitoring and control of lighting, HVAC, fans, networked PCs and plug devices
- Metering and demand response
- · Optional connectivity to Modbus and BACnet
- Easy to install and configure: simply mount, connect, power and go!
- Secure wireless 2.4GHz ZigBee communications with other network devices
- Data storage retains all system events for over one year; event data can be analyzed to optimize energy use and savings
- Scalable to manage a single building or an entire campus
- Graphical view of real-time and historical energy use provides comprehensive and actionable information to users
- Web Comfort products operate independently or as an integrated solution
- Made in the USA (ARRA Compliant)



DESCRIPTION:

The Web Comfort WEB-TM Energy Manager from Jackson Systems is a rugged, industrial control processor that is the heart of innovative integrated energy management systems powered by Web Comfort software. The Energy Manager coordinates all energy management functions utilizing Web Comfort wireless network.

The compact Web Comfort WEB-TM Energy Manager receives input from environmental sensors, local controls and metering devices throughout a facility. Based upon sensor input, schedule, local input, curtailment, and event information, adjustments to lighting, HVAC, fans, networked PCs and plug devices are implemented in real time to minimize energy waste.

Communication with other Web Comfort Meters, the Web Comfort Energy Manager running metering software and other Web Comfort devices (such as lighting and HVAC controls) is via a reliable wireless mesh network.





WEB-TM Web Comfort Energy Manager

Integrated Energy Management

SPECIFICATIONS:

APPLIANCE

Mounting: Wall bracket or table-top

Storage: SATA 2.5" hard drive

Endpoint Capacity: ~300, upgradable to 1000 Operating System: Secure Linux-based variant

POWER SUPPLY

Voltage: 120VAC input/ 12VDC output

Power: 20 watts max I/O SUPPORT

LAN: 1x10/ 100/ 1000 Ethernet, TCP/ IP v4 UDP ports: 49657, 54261, 59370, 59371 Serial: 2 - 1 dedicated internal, 1 open

USB: 2 USB 2.0 host interfaces

PROTOCOLS

Serial: Modbus, RS-485, MS/TP

Wireless: 802.15.4 with mesh networking

Ethernet: HTTP/ HTTPS

Security: Internal firewall, isolated wireless and

internal processors

RADIO NETWORK

IEEE 802.15.4-2003 2.4GHz ISM (ZigBee)
Range: Approx. 1000' LOS transmit/ receive

REGULATORY APPROVALS

UL 60950

FCC (V8NZRB1000141) & IC (7737A-ZRB1000141),

Certified Class B

Digital Device, FCC Part 15

ENVIRONMENTAL

Operating Temperature: 50° to 104°F Storage Temperature: -13° to 149°F

PHYSICAL

Dimensions (HxWxD): 10.75 x 9.94 x 2.5in (27.31 x

25.25 x 6.35cm)

Color: Black

Weight: 5.0lbs (2.68kg)

Jackson Systems

5418 Elmwood Avenue • Indianapolis, IN 46203

TEL 888.652.9663 • FAX 317.227.1034 www.jacksonsystems.com/webcomfort

ORDERING INFORMATION:

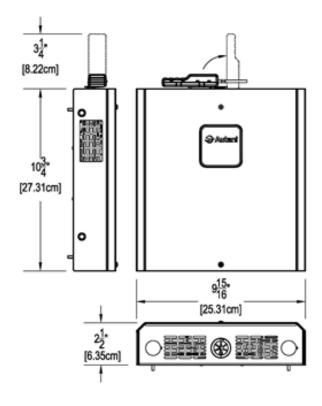
SKU	Description
Manager with Wel	wn include wall-mounted Web Comfort b Comfort Software, which includes g, metering, and fan software. Web includes Ethernet and Web Comfort
WEB-TM	Web Comfort Energy Manager with Web Comfort Software (For up to 100 Devices)
WEB-TM-PLUS	Web Comfort Energy Manager with Web Comfort Software (For up to 400 Devices)
Optional Accessor	ies:
WEB-TIS	Tridium Interface Software Supports TCP/IP connectivity via Tridium Niagara AX Platform or ModBus
WEB-PRO	Add Web Comfort PRO Advanced Automation Tools to Web Comfort Energy Manager





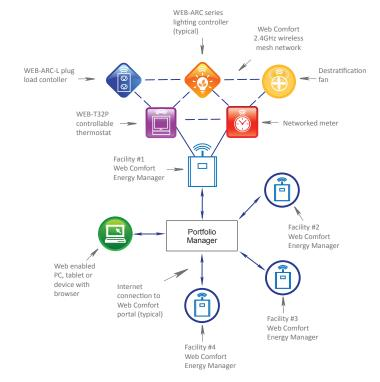
WEB-TM Web Comfort Energy Manager

Integrated Energy Management



MULTI-SITE CONNECTIVITY:

Web Comfort's Portfolio Manager is a hosted software solution for managing the temperature, lighting and energy consumption of multi-site facilities. Using a secure, web-based interface that connects two or more Web Comfort systems, Portfolio Manager directs schedules, alerts and demand response events across multiple premises.



THE WEB COMFORT FAMILY ENERGY MANAGEMENT DONE RIGHT

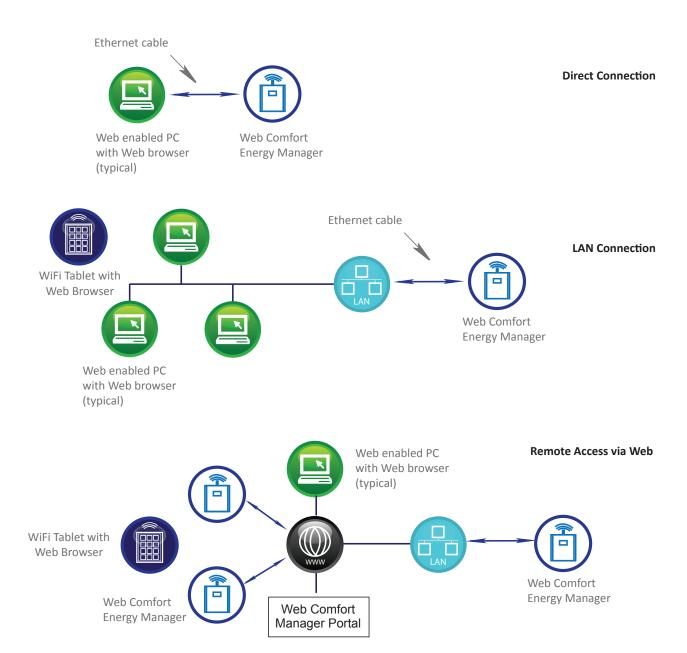
The Web Comfort product line from Jackson Systems integrates lighting, climate control, fans, metering, and plug loads to provide a powerful integrated energy management solution. The lighting, thermostat, fan control and metering software share the Web Comfort Energy Manager and operate as an integrated application.

Web Comfort software communicates via the Web Comfort Energy Manager to lighting controllers, motion sensors, thermostats, fans, meters and plugs using a secure wireless 2.4GHz ZigBee communications network.



Integrated Energy Management

WEB COMFORT WEB-TM MANAGER CONNECTIVITY:



Jackson Systems





WEB-T32P Web Comfort Thermostat

Wirelessly Communicating Thermostat

APPLICATIONS:

Web Comfort is suitable for renovation, upgrade and new construction projects.

- Commercial Offices
- Educational Facilities
- Worship Facilities
- Research Facilities
- Retail Locations
- Hospitality & Restaurants

FEATURES:

- Integrated Modbus transceiver with factory wiring harness included
- Easy front panel access for transceiver diagnostics
- Universal applications
- Easy to install and configure: simply mount, connect, power and go!
- Secure wireless 2.4GHz ZigBee communications with other network devices
- Scalable to manage a single building or an entire campus
- Graphical view of real-time and historical energy use provides comprehensive and actionable information to users
- Web Comfort products operate independently or as an integrated solution
- Made in the USA (ARRA Compliant)



DESCRIPTION:

The Web Comfort WEB-T32P Thermostat from Jackson Systems is a rugged, industrial control that communications with the Web Comfort Energy Manager. This universal thermostat features an integrated Modbus transceiver that connects to the Web Comfort Energy Manager through a secure Zigbee mesh network. This design allows each thermostat to communicate with other thermostats, extending the range and ensuring a strong and reliable signal.

The integrated transceiver with factory wiring harness reduces installation time and eliminates miss-wiring. Additionally, it provides easy access for transceiver diagnostics without having to remove the thermostat sub base.





WEB-T32P Web Comfort Thermostat

Wirelessly Communicating Thermostat

SPECIFICATIONS:

ELECTRICAL

Input Voltage: 24VAC 50/60 Hz +/- 15% Relay Rating: 24VAC @ 1 amp max. per relay

WIRELESS COMMUNICATION

Zigbee

PROTOCOL

Modbus

APPROVALS

FCC Part 15 C-tick

ENVIRONMENTAL

Operating Temperature: 32° to 122°F Operating RH: 0 - 95% (non-condensing)

BACKLIGHT

Blue EL (Electro Luminescent)

PHYSICAL

Dimensions (HxWxD): 5.50 x 4.375 x 1 in

Color: White

Weight/ Shipping Weight: <10 oz/ <1lb

TERMINAL DESIGNATIONS

W2 – Second Stage Heating or Auxiliary Heat

Y2 – Second Stag e Compressor

W1-O/B – First Stage Heating or Reversing Valve

Y1 – First State Compressor

G – Fan Relay

R - 24 Volt Hot (jumpered to '24')

24 - 24 Volt Hot (jumpered to 'R')

24C – 24 Volt Common


B - Modbus Communications

A - Modbus Communications

T – Remote Sensor

ORDERING INFORMATION:

SKU	Description
WEB-T32P	Web Comfort Wireless Communicating Thermostat
Optional Accessori	
WEB-DAS	Web Comfort Wireless Duct Air Sensor
WEB-REP	Web Comfort Wireless Range Extender with power supply





Tranceiver Front Access

DIP SWITCH FUNTIONS:

SWITCH #	OFF	ON
1 Not used	Leave OFF	_
2 Equipment	Heat/Cool	Heat Pump
3 Equipment Mode	Single Stage	Multi-Stage
4 Fan Mode or Reversing Valve	Gas "O"	Electric "B"

SWITCH #	OFF	ON
5 Short Cycle Timer	4 Minutes	Disabled
6 Thermostat Operations	Leave OFF	_
7 Minutes Run Time	Leave OFF	_
8 Setpoints	_	Leave ON





WEB-AFC-A Dimming Fixture

Wireless Lighting Controller

APPLICATIONS:

Web Comfort Wireless Lighting Controller is suitable for renovation, upgrade and new construction projects.

- Commercial Offices
- Educational & Worship Facilities
- Manufacturing & Warehouse Facilities
- Retail Locations

FEATURES:

- Multi-Voltage Compatible, 120 to 347VAC
- Control of up to ten 0-10VDC dimmable fluorescent or LED lighting fixtures (Advance Mark 7 ballast or equivalent)
- Suitable for individual fixture control or zone based control schemes
- Sensor input for selected 0-10VDC photocells to support daylight harvesting with an unlimited number of targets or setpoints
- Local control input for selected 0-10VDC dimmer controls
- Dimming for lumen maintenance provides constant output over the life of selected LED fixtures
- Assignable guardband and delay for daylight harvesting applications to prevent unwanted changes in light level
- Connected sensors and controls function locally if Network Communications are lost
- Supports EnOcean wireless switches, contacts, sensors and key card holders
- UL Listed & Plenum Rated
- Made in the USA (ARRA Compliant)



DESCRIPTION:

The Web Comfort WEB-AFC-A Dimming Fixture Controller is a wirelessly managed 120/277/347VAC plenum rated lighting controller with integrated daylight harvesting support.

In addition to schedules and demand response events enacted by Web Comfort software, the WEB-AFC-A can be deployed with local control, daylight harvesting control, or both. A standard power pack such as the Web Comfort UVPP powers the Fixture Controller and provides a low end cutoff relay for connected loads.

Using Web Comfort, occupancy detected by sensors connected to networked Room Controllers (like the WEB-ARC-R) can be used to determine light level, daylight harvesting setpoints, or maximum light level. Web Comfort's dimming records actual light levels as they are set, providing flawless, repeatable performance even if the light source degrades.

As a network device, the WEB-AFC-A is controlled by a Web Comfort Manager running the lighting control software. The lighting control software manages lighting circuits based upon time schedules, local control, occupancy, light levels, demand response curtailments, computer activity and door openings or closures.









WEB-AFC-A Dimming Fixture

Wireless Lighting Controller

SPECIFICATIONS:

ELECTRICAL

Input Voltage: 12 to 30VDC Input Current: 20 to 100mA Output Voltage: 10V

Output Current: 1mA

0-10VDC Analog Input (Channel 1 and 2): 0 to 10V

0-10VDC Analog Output: 0 to 10V

I/O PORTS

Channel 1: 0-10VDC Daylight Sensor/ Photocell Channel 2: 0-10VDC Local Dimmer Control

RADIO NETWORK

IEEE 802.15.4-2003 2.4GHz ISM (ZigBee)
Range: Approx. 1000' LOS transmit/ receive

REGULATORY APPROVALS FCC (V8NZRB1000141) & IC (7737A-ZRB1000141)

ENVIRONMENTAL

Test condition of all ratings 77°F Operating Temperature: 32° to 158°F Storage Temperature: -13° to 176°F

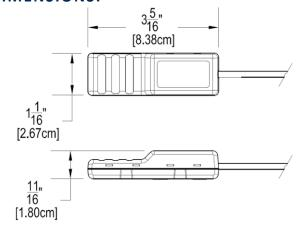
PHYSICAL

Dimensions (HxWxD): 3.35 x 1.07 x .71in

Color: White

Weight/ Shipping Weight: <10 oz/ <1lb

DIMENSIONS:



Jackson Systems

5418 Elmwood Avenue • Indianapolis, IN 46203 TEL 888.652.9663 • FAX 317.227.1034 www.jacksonsystems.com/webcomfort

ORDERING INFORMATION:

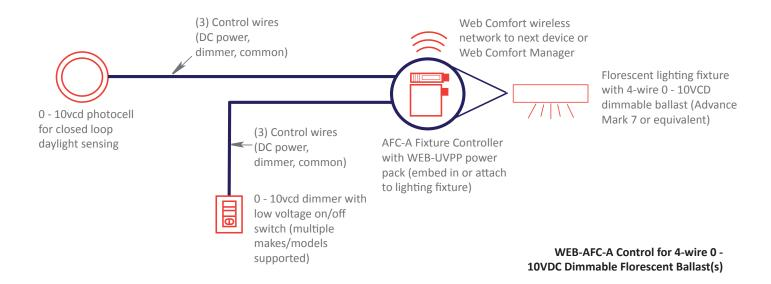
SKU	Description
WEB-AFC-A	Dimming Fixture Controller, 0-10VDC interface, 120 to 347VAC (requires UVPP for power and low end cutoff)

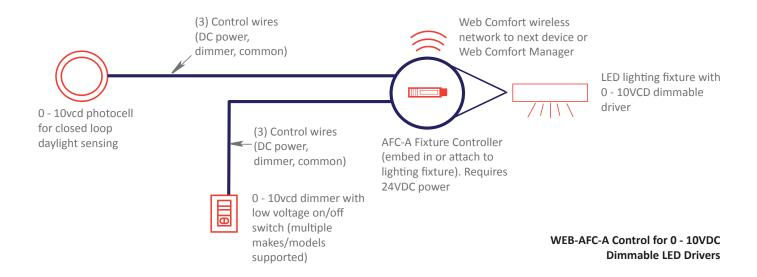




WEB-AFC-A Dimming Fixture

Wireless Lighting Controller





Jackson Systems





WEB-ARC Switched Controller

Wireless Lighting and Load Controllers

APPLICATIONS:

Web Comfort Wireless Lighting and Load Controllers are suitable for renovation, upgrade and new construction projects.

- Commercial Offices
- Educational & Worship Facilities
- Research Facilities
- Retail Locations
- Hospitality & Restaurants

FEATURES:

- Multi-Voltage Compatible, 120 to 277VAC
- Integrated control of one 20A circuit with control of 2nd circuit via optional outboard power pack
- Plenum-Rated device promotes an efficient, distributed control strategy
- Secure wireless 2.4GHz ZigBee communications with other network devices
- Supports the Web Comfort range of wired and wireless occupancy sensors, including door and window contacts
- Local control via standard light switches and contact closures; 3-way and 4-way switching configurations are supported
- Connected sensors and switches function locally if network communications are lost
- The WEB-ARC switched controller is an independent system that also integrates with other members of the Web Comfort family
- Supports EnOcean wireless switches, contacts, sensors and key card holders
- UL Listed & Plenum Rated
- Made in the USA (ARRA Compliant)



DESCRIPTION:

The Web Comfort WEB-ARC Switched Lighting and Load Controllers are wirelessly managed 120/277VAC plenum-rated controllers. The WEB-ARC provides managed control of up to two independent switched circuits, supporting the second circuit via an external power pack.

Compatible with the Web Comfort WEB-ARC range of wired and wireless occupancy sensors, the WEB-ARC also provides connectivity for door and window contacts. The room controller can be operated in stand-alone mode (as a standard switched power pack) or as part of a Web Comfort Integrated Lighting Management System using the Web Comfort wireless mesh network.

As a network device, the WEB-ARC is controlled by a Web Comfort Manager running the lighting software. The software manages lighting circuits based upon time schedules, local control, occupancy, demand response curtailments, light level, computer activity and door openings or closures.







WEB-ARC Switched Controller

Wireless Lighting and Load Controllers

SPECIFICATIONS:

ELECTRICAL

Operating Voltage: 100 to 277VAC

Operating Current: 15mA typ./75mA max. @ 120VAC

DC Output (77°C): 12VDC typ., 100mA Switching Capacity: 20A max. (resistive load)

INTERNAL RELAY (77°C)

Max. Switching Power: 8310VA Max. Switching Voltage: 277VAC Max. Switching Current: 20A

I/O PORTS

Total power budget for all I/O ports is 120mA

Power Pack: 24VDC typ., 150mA DC Output: 12VDC typ., 100mA Contact: 12VDC typ., 100mA

Sensor: 3.0VDC for Web Comfort MINI Wired Sensor

LOCAL CONTROL INPUTS

Wall Switch: (1) contact closure

Door Contact/ 2nd switch: (1) contact closure Sensor: Up to (10) Web Comfort MINI Wired Sensors

RADIO NETWORK

IEEE 802.15.4-2003 2.4GHz ISM (ZigBee)
Range: Approx. 250' LOS transmit/ receive

REGULATORY APPROVALS

UL 916 CSA C22.2 No. 205 (Listing E113003)

UL 2043 Plenum Rated FCC (V8NARC1000133) IC (7737A-ARC1000133)

ENVIRONMENTAL

Test condition of all ratings 77°F Operating Temperature: 32° to 158°F Storage Temperature: -13° to 176°F

PHYSICAL

Dimensions (HxWxD): 3.75 x 3.93 x 1.19in

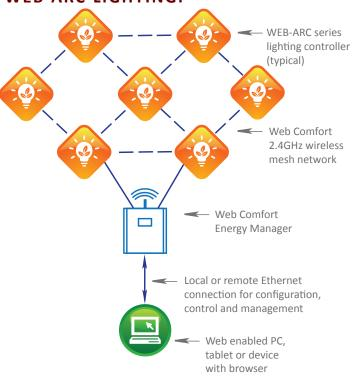
Color: White

Weight/ Shipping Weight: <10 oz/ <1lb

ORDERING INFORMATION:

SKU	Description
WEB-ARC-Lighting	WEB-ARC-Lighting Switched Lighting Controller, 12V, 120 to 277VAC
WEB-ARC-Load	WEB-ARC-Load Switched Load Controller, 24VDC, 120 to 277VAC

ONE-LINE DIAGRAM WEB-ARC-LIGHTING:



Jackson Systems

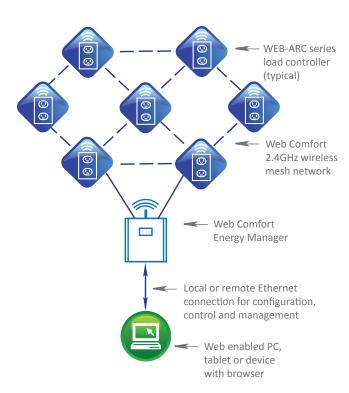




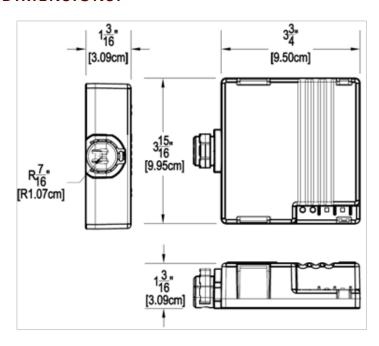
WEB-ARC Switched Controller

Wireless Lighting and Load Controllers

ONE-LINE DIAGRAM WEB-ARC-LOAD:



DIMENSIONS:



The Web Comfort Family

Energy Management Done Right

The Web Comfort product line from Jackson Systems integrates lighting, climate control, fans, metering, and plug loads to provide a powerful integrated energy management solution. The lighting, thermostat, fan control and metering software share the Web Comfort Manager and operate as an integrated application.

Web Comfort software communicates via the Web Comfort Manager to lighting controllers, motion sensors, thermostats, fans, meters and plugs using a secure wireless 2.4GHz ZigBee communications network.







Wireless Contact Sensor

APPLICATIONS:

Web Comfort is suitable for renovation, upgrade and new construction projects.

- Commercial Offices
- Educational Facilities
- Worship Facilities
- Research Facilities
- Retail Locations
- Hospitality & Restaurants

FEATURES:

- Discreet, attractive, low-profile design
- High performance, compact contact closure sensor with wireless connectivity
- No control wiring required! Web Comfort secure wireless 2.4GHz ZigBee communications with Web Comfort Manager and other network devices
- Multiple sensors can be located in the same room to optimize HVAC, lighting, load and plug load control
- Low voltage, line powered device requires no batteries
- Two channels of momentary or maintained dry contact input
- · Quick and easy to install
- Web Comfort products operate independently or as an integrated solution
- FCC Certified
- Made in the USA (ARRA Compliant)



DIMINSIONS:

The Web Comfort Contact Sensor is an easy to install, compact, high performance dry contact sensor with an integrated wireless transceiver that uses the Web Comfort wireless mesh network to connect to a Web Comfort Manager and other Web Comfort devices.

The low voltage Contact Sensor provides two channels of contact input used to detect the open-and-closed status of a pair of isolated contacts, such as a relay or switch. Wire leads can be connected to contacts and switches to sense momentary or maintained position.

Contact detected by the Contact Sensor is used by Web Comfort's powerful family of Integrated Energy Management software applications and hardware to trigger changes in HVAC, lighting, load and plug load.







Wireless Contact Sensor

SPECIFICATIONS:

ELECTRICAL

Input Voltage: 12 to 24VDC, 24VAC Input Current: 100mA max.

I/O PORTS

Channel 1: Dry contact, momentary or maintained Channel 2: Dry contact, momentary or maintained RADIO NETWORK (WEB COMFORT)

IEEE 802.15.4-2003 2.4GHz ISM (ZigBee) Range: Approx. 1000' LOS transmit/ receive

REGULATORY APPROVALS

FCC (V8NZRB1000141) IC (7737A-ZRB1000141)

ENVIRONMENTAL

Test condition of all ratings 77°F Operating Temperature: 32° to 158°F Storage Temperature: -13° to 176°F

PHYSICAL

Dimensions (HxWxD): 3.35 x 1.07 x 0.71in

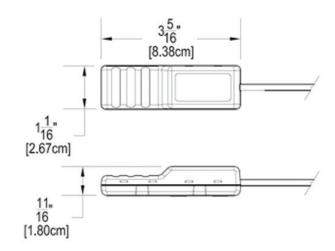
Color: White

Weight/ Shipping Weight: <10 oz/ <1lb

ORDERING INFORMATION:

SKU	Description
WEB-CS	Web Comfort Contact Sensor

DIMENSIONS:





WEB-DTS SMX Meter



Wireless Metering & Verification

APPLICATIONS:

Web Comfort is suitable for renovation, upgrade and new construction projects.

- Commercial Offices
- Educational Facilities
- Worship Facilities
- Research Facilities
- Retail Locations
- Hospitality & Restaurants

FEATURES:

- Compact solution for monitoring energy consumption per panel, circuit or feed for a facility or campus
- Easy to install NEMA 4x weather-proof surface mount enclosure
- Compatible with voltages from 120-480VAC, 50-60Hz
- Available Current Transformers (CTs) from 50A to 3,000A
- Revenue grade cost allocation with ANSI C12.1 Class 1 (optional Class 0.5 ANSI C12.20)
- Web Comfort secure wireless 2.4GHz ZigBee communications with other network devices
- Easy way to add metering & verification to Web Comfort thermostat and lighting systems
- The WEB-DTS SMX Meter is an independent system that also integrates with other members of the Web Comfort family
- Assembled with UL and CE Listed components
- Made in the USA (ARRA Compliant)



DESCRIPTION:

The WEB-DTS SMX Meter is a power monitoring device featuring revenue grade measurement and wireless communication. The meter is for use with the Web Comfort metering measurement and verification software and can add real-time energy monitoring to a Web Comfort Integrated Energy Management solution that includes lighting and HVAC.

The WEB-DTS SMX is compatible with voltage ranges from 120-480VAC and features load sensing from 50A to 3,000A. The meter is provided as a self-contained unit in a NEMA 4x enclosure with locking door. Featuring accurate revenue grade measurement, the WEB-DTS SMX is used in conjunction with metering software to measure and track energy use for a specific area, load type or building.

Communication with other Web Comfort Meters, the Web Comfort Manager running metering software and other Web Comfort devices (such as lighting and HVAC controls) is via a reliable wireless mesh network.







Wireless Metering & Verification

SPECIFICATIONS:

GENERAL

Voltage range: 120-480VACL-L, 3 or 4 W Rated voltage: 280 VACL-N / 485 VACL-L

Voltage overload: 1.2 x

Voltage burden: <0.1VA @ 280VACL-N

Frequency: 45 to 65Hz

Rated current: 1A to 5A isolated. 333mV or 5A or model dependent

Power overload: 1.2 x

ACCURACY

Voltage: 0.5% < 0.2% typical (80-120%) Current: 0.5% < 0.2% typical (10•120%) Power: 0.5% < 0.2% typical (10-120%) Power Factor: 0.5% (between 0.5 and 1.0)

Energy: Class 0.5 (ANSI C12.20)

VOLTAGE SUPPLY

Voltage: Powered from Phase A & B or Phase A & Neutral

(model dependent)
Frequency: 50/60Hz
Burden: <5VA

ENVIRONMENTAL

Operating temp: 2° to 131°F Tolerance: -10%, +10% Storage temp: -40° to 185°F

Humidity: 5 to 95% R.H. non-condensing

MECHANICAL

Case Material: Polycarbonate, Nema 4x

Dimensions (HxDxW): 11.45 x 4.92 x 8.98in (291 x 125 x 228mm)

Weight: 3.75lbs (1.7kg) **RADIO NETWORK**

IEEE 802.15.4-2003 2.4GHz ISM (ZigBee)

,

RADIO MODULE

FCC ID: V8NZRB1000141 IC: 7737A-ZRB1000141

Range: Approx. 1000' LOS transmit/receive

STANDARDS & SAFETY

Safety: IEC 61010 Pending

EMC: IEC 61000-6-3 Emissions, IEC 61000-6-2 Immunity, IEC 61000-4-2, IEC 61000-4-3, IEC 61000-4-4, IEC 61000-4-5, IEC 61000-4-6, IEC

61000-4-8, IEC61000-4-11

FCC: CISPR 22/ FCC 15 class A

Other: IEC60688, Category III - 280VAC / 485VAC

MEASUREMENT PARAMETERS:

All Measurement Parameters are for L1,L2,L3, III

MEASUREMENT TOPOLOGIES

3-Phase, 3 and 4-wire

Single Phase 2 and 3-wire (120/208 & 120/240V)

MEASUREMENTS

AC Volts (phase-phase)
AC Volts (phase-neutral)

AC Current

Frequency (Hz)

POWER

Active Power - kW

Reactive Power – kVAr (inductive/ capacitive)

Apparent Power - kVA

Power Factor Phase Angle

DEMAND

kW - Sliding Window

ENERGY

Active Energy – kWh

Reactive Energy – kVArh (inductive/capacitive)



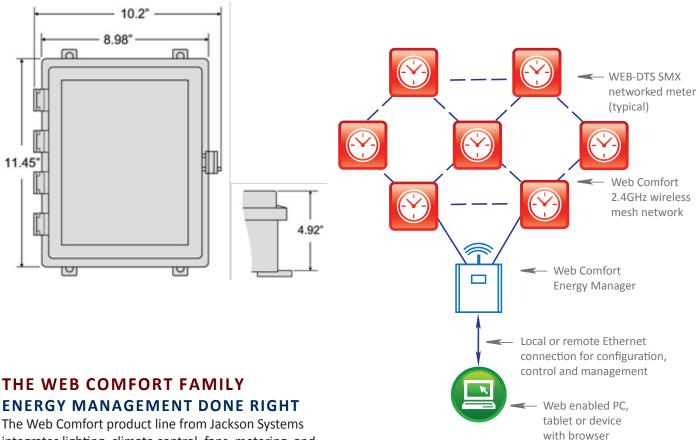
WEB-DTS SMX Meter



Wireless Metering & Verification

DIMENSIONS:

ONE-LINE DIAGRAM:



The Web Comfort product line from Jackson Systems integrates lighting, climate control, fans, metering, and plug loads to provide a powerful integrated energy management solution. The lighting, thermostat, fan control and metering software share the Web Comfort Energy Manager and operate as an integrated application.

Web Comfort software communicates via the Web Comfort Energy Manager to lighting controllers, motion sensors, thermostats, fans, meters and plugs using a secure wireless 2.4GHz ZigBee communications network.

Jackson Systems






ORDERING INFORMATION:

SKU	DESCRIPTION
WEB-DTS-SMX	WEB-DTS SMX-34-SM-N-N Packaged Meter
1	see "Optional Accessories"). Additional options
are available.	

Accessories: Split Core CT

SKU	DESCRIPTION
WEB-SCT750-50	MLG-SCT-0750-50A: 333mV
WEB-SCT750-100	MLG-SCT-0750-100A: 333mV
WEB-SCT750-200	MLG-SCT-0750-200A: 333mV
WEB-SCT1250-100	MLG-SCT-1250-100A: 333mV
WEB-SCT1250-200	MLG-SCT-1250-200A: 333mV
WEB-SCT1250-400	MLG-SCT-1250-400A: 333mV
WEB-SCT2000-600	MLG-SCT-2000-600A: 333mV
WEB-SCT2000-800	MLG-SCT-2000-800A : 333mV
WEB-SCT2000-1000	MLG-SCT-2000-1000A : 333mV
WEB-SCT3000-2000	MLG-SCT-3000-2000A : 333mV
WEB-SCT3000-3000	MLG-SCT-3000-3000A : 333mV



Split Core CT

The WEB-SCT series of split core current transformers are designed for easy, non-intrusive installation in existing or new electrical networks around cables or busbar.

Jackson Systems



WEB-DWCS Wireless Door/Window Contact Sensor



Wireless HVAC Management

APPLICATIONS:

Web Comfort is suitable for renovation, upgrade and new construction projects.

- Commercial Offices
- Educational Facilities
- Worship Facilities
- Research Facilities
- Retail Locations
- Hospitality & Restaurants

FEATURES:

- Discreet, attractive, low-profile design
- High performance, compact contact sensor with wireless connectivity for attachment to doors, windows, etc.
- No control wiring required! Web Comfort secure wireless 2.4GHz ZigBee communications with Web Comfort Manager and other network devices
- Multiple sensors can be located in the same room to optimize HVAC control
- Long battery life—up to 2 year battery life with standard AA batteries
- Low battery detection, with optional email alert when used with Web Comfort software
- Quick and easy to install
- FCC Certified
- Made in the USA (ARRA Compliant)



DESCRIPTION:

The Web Comfort Wireless Door/Window Sensor is an easy to install, compact, high performance door and window contact sensor with an integrated wireless transceiver that uses a wireless mesh network to connect to the Web Comfort Energy Manager and other Web Comfort devices.

The Web Comfort Wireless Door/Window Sensor quickly mounts to doors and windows. As a door or window is opened, the contact sensor detects changes in proximity to the remote magnetic sensor and will automatically set back HVAC using user-defined rules. When the contact sensor detects that doors and windows are closed, HVAC will resume with the previously set schedule.

Contact detected by the Web Comfort Wireless Door/ Window Sensor is used by Jackson Systems powerful Web Comfort family of Integrated Energy Management software applications and hardware to trigger changes in HVAC, lighting, load and plug load.



WEB-DWCS Wireless Door/Window Contact Sensor



Wireless HVAC Management

SPECIFICATIONS:

ELECTRICAL

Input Voltage: 2 AA batteries

ENVIRONMENTAL

Operating Temperature: 32° to 158°F Storage Temperature: -13° to 176°C

DETECTION RANGE

Up to 1 inch separation

RADIO NETWORK (WEB COMFORT)

IEEE 802.15.4-2003 2.4GHz ISM (ZigBee)

Range: Approx. 100' LOS transmit/ receive from any

line powered autaniNet device

REGULATORY APPROVALS

FCC (V8NWAT1000119) IC (7737A-WAT1000119)

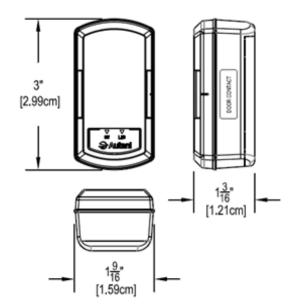
PHYSICAL

Dimensions (HxWxD): 3.01 x 1.19 x 1.56in

Color: White

Weight/ Shipping Weight: <10 oz/ <1lb

DIMENSIONS:



Jackson Systems

5418 Elmwood Avenue • Indianapolis, IN 46203 TEL 888.652.9663 • FAX 317.227.1034 www.jacksonsystems.com/webcomfort

ORDERING INFORMATION:

SKU	Description
	Web Comfort Wireless Door/Window
	Contact Sensor (Includes magnetic contact)

ONED-LINE DIAGRAM:









WEB-FAN Airius Pear Fan



Wirelessly Managed Thermal Destratification

APPLICATIONS:

Airius Air Pear Fans are a managed system of thermal destratification fans that reduce energy consumption by increasing the efficiency of heating and cooling systems.

- Warehouse & Industrial Facilities
- Grocery & Retail Stores
- Gymnasiums & Auditoriums
- Hospitality

FEATURES:

- Destratification and Thermal Equalization can reduce energy consumption up to 30% or more
- Suitable for mounting height from 25' 100' and up to 2500 ft2 of coverage per unit (see model numbers for specific coverage)
- A properly applied array of units is capable of achieving temperature balance within 0° to 3°F
- Control and monitoring of speed, direction, and run time via Web Comfort software
- Web Comfort secure wireless 2.4GHz ZigBee communications with network devices
- Real-time alerting for user defined and system events via email or smart phone
- Easy installation for connection to building structure; drop ceiling mounting kit available
- Meets LEED EA Credit, "Optimize Energy Performance"
- Manufactured from recyclable materials and shipped in recyclable corrugated packaging
- Made in the USA (ARRA Compliant)



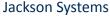
DESCRIPTION:

The WEB-FAN Airius Air Pear fan is a wirelessly managed destratification fan. These fans form the foundation of Web Comfort Thermal Equalizer System that reduces energy consumption by increasing the efficiency of heating and cooling systems.

Stratification, or temperature layering, occurs when there is minimal air movement within an enclosed building space. Heat (naturally or artificially generated) rises to the ceiling while cold air sinks to the floor. Temperatures can increase up to 1°F per foot of building elevation.

In cold weather, destratification redirects hot air from the ceiling to the floor, recycling existing heat and reducing energy consumption. In moderate or warm weather, destratification reduces temperature differentials within the space and increases the efficiency of HVAC systems.

As a network device, the WEB-FAN Airius Air Pear is controlled by Web Comfort software. This software manages the speed, direction and run-time of destratification fans based upon schedules and demand response requests.











Wirelessly Managed Thermal Destratification

SPECIFICATIONS:

MOTOR

115V or 230/277V, 0 - 79 dB(A)

Watts: 0-170 @ 115V / 0-175 @ 230/277V RPM: 0-2850 @ 115V / 0-3050 @ 230/277V CFM: 0-1180 @ 115V / 0-1290 @ 230/277V (m3/hr): 0-2004 @ 115V / 0-2191 @ 230/277V

AMPS: 0-2.2 @ 115V / 0-1.4 @ 230/277V Shutoff: 275°F (135°C); Reset: 255°F (125°C) No lubrication required; bearings are sealed

HOUSING

Weight: 14lbs (6.4kgs)
Height to Rim: 18in (457mm)
Total Height: 24in (610mm)
Diameter: 15in (380mm)

COVERAGE

Up to 1500ft² or a 44ft coverage diameter with a mounting

height up to 45ft

RADIO NETWORK (WEB COMFORT)

IEEE 802.15.4-2003 2.4GHz ISM (ZigBee)
Range: Approx. 1000' LOS transmit/ receive

REGULATORY APPROVALS

UL Standard 507 for Safety Electric Fans

ETL certified fan and components

5VA flame resistance rating

RoHS compliant

LIMITATIONS

Mounting height up to 45ft

Do not install in environments open to the elements

GENERAL

Color(s): Gray, Cool Gray

Outer shell and stator: Fire rated 5VA materials

Power cord: 3 wire 18 AWG (or 16 AWG) 300VAC rated

electrical cord (UL rated as SJT)

115VAC version comes with molded 3-prong plug 230/277VAC versions do not have a plug supplied

Warranty: 3-years from shipping date

SAFETY PRECAUTIONS PROVIDED

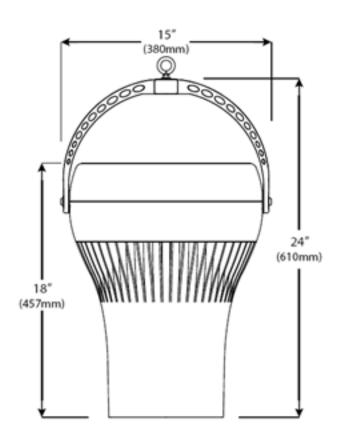
Seismic restraint point for earthquake codes

Thermal overload protection

ORDERING INFORMATION:

SKU	Description
WEB-FAN45	Model 45 – 115V-EL-LISA with Web
Wireless	Comfort wireless control
	For ceiling height 25' – 45'; 1500ft2 area
WEB-FAN60	Model 60 – 115V-EL-LISA with Web
Wireless	Comfort wireless control
	For ceiling height 25' – 60'; 2000ft2 area
WEB-FAN100	Model 100 – 200/277V-EL-LISA with Web
Wireless	Comfort wireless control
	For ceiling height 25' – 100'; 2500ft2 area

Also available with wired controls and 230V.







APPLICATIONS:

Web Comfort Wired Motion Sensor is suitable for renovation, upgrade and new construction projects.

- Commercial Offices
- Educational Facilities
- Worship Facilities
- Research Facilities
- Retail Locations
- Hospitality & Restaurants

FEATURES:

- Discreet, attractive, low-profile design
- High performance, compact passive infrared motion sensor compatible with the Web Comfort ARC series of Room Controllers
- Includes mounting hardware for walls, ceilings and standard T-Bar ceiling grids
- Standard, Slight, Spot and 10m detection patterns available
- Multiple sensors can be connected in parallel to increase coverage area or to accommodate special room shapes
- Connects to WEB-ARC series room controllers using standard RJ-11 connectors and cabling (modular telephone wiring)
- Quad type pyroelectric element provides precise detection, even of small movements
- The WEB-OS wired motion sensor is an independent system that also integrates with other members of the Web Comfort family
- Made in the USA (ARRA Compliant)



DESCRIPTION:

The Web Comfort WEB-OS Wired Sensor is an easy to install, compact, high performance motion sensor that connects directly to the Web Comfort WEB-ARC series of room controllers. The WEB-OS detects changes in infrared radiation that occur when there is movement by a person (or object) which is different in temperature from the surroundings.

Web Comfort WEB-OS Motion Sensors are available with Standard, Slight, Spot and 10m detection patterns. Multiple WEB-OS Sensors may be connected in parallel to a single WEB-ARC for increased coverage in larger rooms. The WEB-OS quickly mounts to a wall or ceiling using the included hardware kit and connects to the Web Comfort WEB-ARC range of room controllers using

Motion detected by the WEB-OS is used by Jackson Systems powerful Web Comfort family of Integrated Energy Management software applications and hardware to trigger changes in lighting, load, plug load and HVAC systems.





SPECIFICATIONS:

ELECTRICAL

Input Voltage Range: 2.2 to 3.0VDC

ENVIRONMENTAL

Operating Temperature: 32° to 158°F Storage Temperature: -13° to 176°F

DETECTION RANGE

10m Detection: 110° x 93°, 10m (32.808ft) max. Slight Detection: 91° x 91°, 2m (6.562ft) max. Spot Detection: 38° x 22°, 5m (16.404ft) max. 5m Detection: 100° x 82°, 5m (16.404ft) max.

DETECTION CONDITIONS

Detectable temperature difference between target and

background is more than 39°F.

Movement Speed/ 10m: 0.5 to 1.5 m/s Movement Speed/ Slight: 0.5 m/s Movement Speed/ Spot: 0.8 to 1.2 m/s Movement Speed/ 5m: 0.8 to 1.2 m/s

CONNECTION

6' Plenum Rated cable with installed RJ-11, modular connector

.....

PHYSICAL

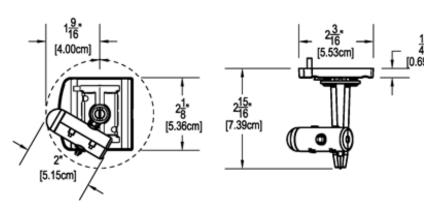
Dimensions (HxWxD): 3.12 x 2.18 x 2.11in

Color: White

Weight/ Shipping Weight: <10 oz/ <1lb

ORDERING INFORMATION:

Includes 6' Plenum Rated cable with RJ-11 modular connector, Motion Sensor Pivot Arm, and clip mount for standard T-Bar grid. Sensor Mounting Bracket for non T-Bar ceilings sold separately. WEB-OS-WIRED Wired Motion Sensor



Jackson Systems





WEB-OSB Wireless Occupany Sensor

Wireless Battery-Powered Lighting Control

APPLICATIONS:

Web Comfort Wired Motion Sensor is suitable for renovation, upgrade and new construction projects.

- Commercial Offices
- Educational Facilities
- Worship Facilities
- · Research Facilities
- Retail Locations
- Hospitality & Restaurants

FEATURES:

- Discreet, attractive, low-profile design
- High performance, compact passive infrared motion sensor with wireless connectivity
- No control wiring required! Web Comfort secure wireless 2.4GHz ZigBee communications with the Web Comfort Manager and other network devices
- Standard, Slight, Spot and 10m detection patterns available
- Multiple sensors can be located in the same room to increase coverage area or to accommodate special room shapes
- Includes multi-position mounting bracket for wall or ceiling installation
- Quad type pyroelectric element provides precise detection, even of small movements
- Web Comfort is an independent system that also integrates with other members of the Web Comfort family
- Quick and easy to install
- Made in the USA (ARRA Compliant)



DESCRIPTION:

The Web Comfort WEB-OSB Wireless Motion Sensor is an easy to install, compact, high-performance motion sensor with integrated wireless transceiver that uses the Web Comfort wireless mesh network to connect to the Web Comfort Energy Manager.

The WEB-OSB detects changes in infrared radiation that occur when there is movement by a person (or object) which is different in temperature from the surroundings.

The Web Comfort WEB-OSB Wireless Motion Sensors are available with Standard, Slight, Spot and 10m detection patterns. The WEB-OSB quickly mounts to a wall or ceiling using included hardware kit.

Motion detected by the WEB-OSB Wireless Motion Sensor is used by the powerful Web Comfort family of Integrated Energy Management software applications and hardware to trigger changes in lighting, load, plug load and HVAC systems.





WEB-OSB Wireless Occupany Sensor

Wireless Battery-Powered Lighting Control

SPECIFICATIONS:

ELECTRICAL

Input Voltage: 2 AA batteries

ENVIRONMENTAL

Operating Temperature: 32° to 158°F Storage Temperature: -13° to 176°F

DETECTION RANGE

10m Detection: 110° x 93°, 10m (32.808ft) max. Slight Detection: 91° x 91°, 2m (6.562ft) max. Spot Detection: 38° x 22°, 5m (16.404ft) max. 5m Detection: 100° x 82°, 5m (16.404ft) max.

DETECTION CONDITIONS

Detectable temperature difference between target and

background is more than 39°F.

Movement Speed/ 10m: 0.5 to 1.5 m/s Movement Speed/ Slight: 0.5 m/s Movement Speed/ Spot: 0.8 to 1.2 m/s Movement Speed/ 5m: 0.8 to 1.2 m/s

RADIO NETWORK

IEEE 802.15.4-2003 2.4GHz ISM (ZigBee)

Range: Approx. 100' LOS transmit/ receive from any

line powered Web Comfort device

REGULATORY APPROVALS

FCC (V8NWAT1000119) IC (7737A-WAT1000119)

PHYSICAL

Dimensions without mounting hardware Dimensions (HxWxD): 3.01 x 1.7 x 2.14in

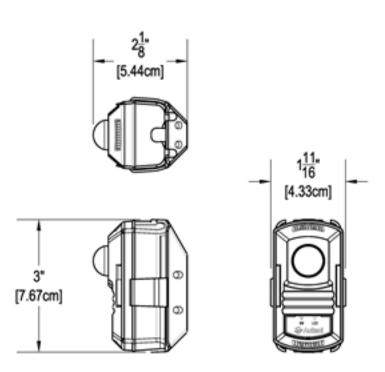
Color: White

Weight/ Shipping Weight: <10 oz/ <1lb

ORDERING INFORMATION:

SKU	Description	
Wall mount sleeve is included. Requires (2) AA batteries (not included).		
WEB-OSB	Battery-Powered Wireless Motion Sensor	

DIMENSIONS:







WEB-SMARTLET





APPLICATIONS:

The Web Comfort SmartLet Outlet Controller provides automatic receptacle control as required by ASHRAE 90.1 2010 Section 8.4.2.

- Private Offices
- Open Offices
- Computer Classrooms
- Hospitality & Retail

FEATURES:

- Easy-to-install automatic receptacle control for 15A/120VAC outlets suitable for new construction and upgrade projects
- Integrated, mechanically switched relay controls one or both receptacles by any combination of schedule, occupancy/ vacancy, demand response, and activity of plug loads
- Occupancy sensors and scheduling are shared with ARC and AFC series lighting controllers
- Local over-ride to manually switch receptacles ON or OFF with LED status indicators
- On-board energy monitoring to measure and track power consumption of plug loads in real time
- Fail safe operation maintains local control of receptacles at all times
- Web Comfort secure wireless 2.4GHz ZigBee communications with other network devices
- · FCC and IC certified; UL Pending
- Made in the USA(ARRA Compliant)



DESCRIPTION:

The Web Comfort Smartlet integrates automatic receptacle control with dimming and switching systems. The Outlet Controller switches 120VAC receptacles ON or OFF based upon occupancy, schedules, and demand response events. The Web Comfort Smartlet is attached to 15A/120VAC duplex receptacles, which power the device.

The Web Comfort SmartLet Outlet Controller is wirelessly configured, scheduled, and controlled by a Web Comfort Energy Manager. Dynamic scheduling allows the user to define ON and OFF events for receptacles, as well as periods governed by occupancy rules. Timeouts to switch off loads in unoccupied spaces are easily set per schedule or event, and can vary throughout the day.

Connectivity between the SmartLet, Web Comfort Energy Manager, and other devices is via the secure, reliable Web Comfort wireless mesh network.







SPECIFICATIONS:

ELECTRICAL

Load Capacity: 15A @ 120VAC Input Voltage: 120VAC typ.
Max. Switching Power: 1800VA

RADIO NETWORK (WEB COMFORT)

IEEE 802.15.4-2003 2.4GHz ISM (ZigBee) Range: Approx. 600' LOS transmit/receive

REGULATORY APPROVALS

UL Pending

Contains FCC Certified Module: FCC ID: V8NWAT1000142 IC: 7737A-WAT1000142

ENVIRONMENTAL

Test condition of all ratings 77°F

Operating Temperature: 32° to 158°F Storage Temperature: -13° to 176°F

PHYSICAL

Dimensions (HxWxD): 6.05 x 4.2 x 1.31in

Color: White Weight: < 1lb

THE WEB COMFORT FAMILY ENERGY MANAGEMENT DONE RIGHT

The Web Comfort product line from Jackson Systems integrates lighting, climate control, fans, metering and plug loads to provide a powerful integrated energy management solution. The lighting, thermostat, fan control and metering software share the Web Comfort Energy Manager and operate as an integrated application.

Web Comfort software communicates via the Web Comfort Energy Manager to lighting controllers, motion sensors, thermostats, fans, meters and plugs using a secure wireless 2.4GHz ZigBee communications network.

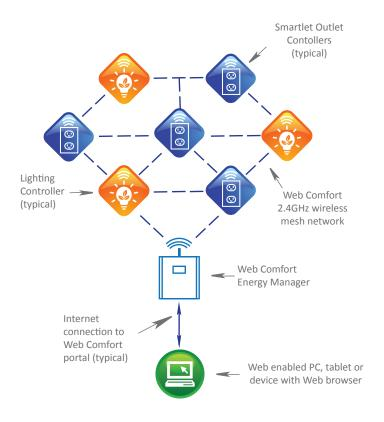
Jackson Systems

5418 Elmwood Avenue • Indianapolis, IN 46203 TEL 888.652.9663 • FAX 317.227.1034 www.jacksonsystems.com/webcomfort

ORDERING INFORMATION:

SKU	Description
	SmartLet Outlet Controller with (2)
	receptacles managed by (1) relay

ONE LINE DIAGRAM:









Wireless Relay

APPLICATIONS:

Web Comfort is suitable for renovation, upgrade and new construction projects.

- Commercial Offices
- Educational Facilities
- Worship Facilities
- Research Facilities
- Retail Locations
- Hospitality & Restaurants

FEATURES:

- Discreet, attractive, low-profile design
- High performance, compact normally open relay with wireless connectivity
- No control wiring required! Web Comfort secure wire less 2.4GHz ZigBee communications with Web Comfort Manager and other network devices
- Multiple sensors can be located in the same room to optimize HVAC, lighting, load and plug load control
- Low voltage, line powered device requires no batteries
- · Quick and easy to install
- Web Comfort products operate independently or as an integrated solution
- FCC Certified
- Made in the USA (ARRA Compliant)



DESCRIPTION:

The Web Comfort Relay is an easy to install, compact, high performance switching relay with an integrated wireless transceiver that uses the Web Comfort wireless mesh network to connect to a Web Comfort Energy Manager and other Web Comfort devices.

The low voltage Relay provides a method to switch a 24VAC load on or off.







Wireless Relay

SPECIFICATIONS:

ELECTRICAL

Input Voltage: 12 to 24VDC, 24VAC Relay Switching Current: 1 amp Relay Switching Voltage: 24VAC

I/O PORTS

Normally open relay

RADIO NETWORK (WEB COMFORT)

IEEE 802.15.4-2003 2.4GHz ISM (ZigBee)
Range: Approx. 1000' LOS transmit/ receive

REGULATORY APPROVALS

FCC (V8NZRB1000141) IC (7737A-ZRB1000141)

ENVIRONMENTAL

Test condition of all ratings 77°F

Operating Temperature: 32° to 158°F

Storage Temperature: -13° to 176°F

PHYSICAL

Dimensions (HxWxD): 3.35 x 1.07 x 0.71in

Color: White

Weight/ Shipping Weight: <10 oz/ <1lb

WIRING:

Black - 24VAC common

Red - 24VAC hot

Blue - Load normally open Black - Load common

ORDERING INFORMATION:

SKU	Description
WEB-Relay	Web Comfort Relay

DIMENSIONS:

