

Clean. Modern. Precise.

Triple pane glass in a thermally broken aluminum frame.

The A5 delivers energy savings, durability, and value.









All aluminum frames with continuous insulation provide excellent durability and quality. German hardware ensures smooth operation and impeccable style. The A5 provides modern performance and sleek architectural lines that are ideal for modern projects.

Thermal performance R-5 hr-ft2-F/BTU Uw-0.20, Uf- 0.28, Ug-0.11, BTU/hr.-ft2.-F Psi-Spacer- 0.032 BTU/hr.-ft.-F Solar heat gain coefficient between 0.28-.60

Aligned frame thickness between fixed and operable windows. Available as fixed windows, tilt-turn windows, swing doors and lift & slide doors with operable window sizes up to 25 s.f. and fixed windows up to 80 s.f.

Frames available in a variety of powder- coated finishes.

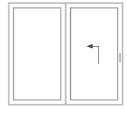
WINDOW & DOOR HANDLES | Aluminum or stainless steel by style, with anodized or brushed coatings



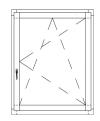
WINDOW & DOOR STYLES

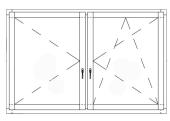



Door



Lift & Slide Door







Tilt Turn Window

French Window

Fixed Window

FRAME COLOR OPTIONS | Standard colors below, 300 custom color options available

