# Tourism's Economics Impact on Somerset County

May 2018



1) Tourism Impact Summary and Trends	3
2) Detailed Results	10
3) Methodology	18

# 1) Tourism Impact Summary and Trends

### **Economic impact summary**

In 2017, visitors spent \$1.2 billion in Somerset County. This spending supported a total of \$1.7 billion in business sales,14,348 jobs, and \$737 million in income.

Tourism supported \$73 million of state taxes and \$71 million in local taxes. Without tourism, each household in Somerset County would have to contribute an additional \$1,211 annually to maintain the current level of government services.

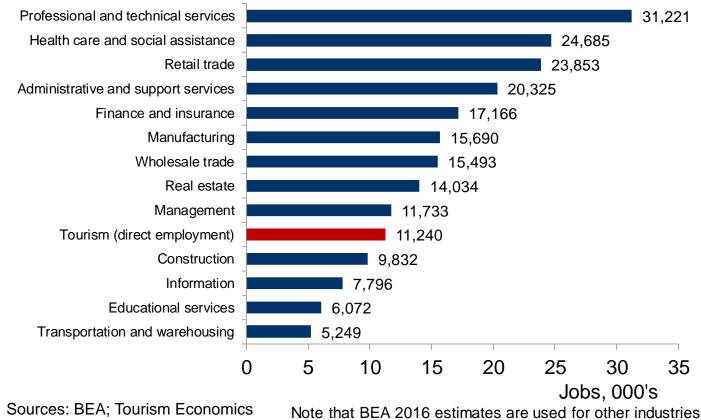
Detailed results are available in section 2.

## Tourism's impact on Somerset County

Nominal dollars, millions				
Visitor spending	\$1,179.5			
Total economic output	<b>\$1,692</b>			
Direct expenditures	\$1,180			
Indirect and induced output	\$512			
Total income	<b>\$959</b>			
Direct income	\$620			
Indirect and induced income	\$338			
Total jobs	<b>14,348</b>			
Direct jobs	11,240			
Indirect and induced jobs	3,108			
State Taxes and Revenue	<b>\$73.1</b>			
Sales	\$48.7			
Personal Income	\$16.9			
Corporate	\$3.8			
Social Security	\$1.3			
Excise and Fees	\$2.4			
Local Taxes and Revenue	<b>\$71.4</b>			
Sales	\$0.7			
Bed Tax	\$16.6			
Excise and Fees	\$3.4			
Property	\$50.7			

# Tourism is one of the largest industries in Somerset County

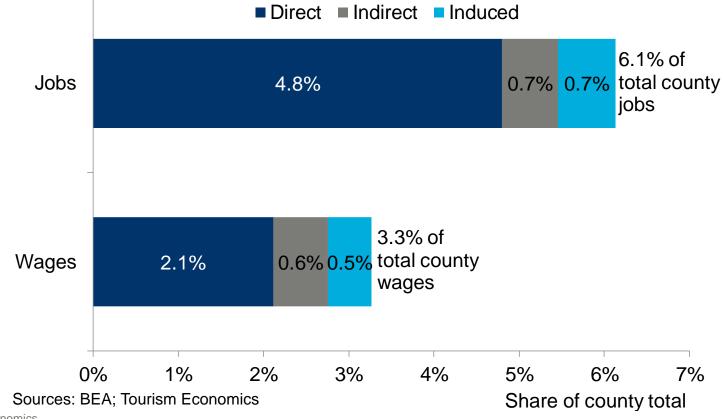
# **Employment by industry in Somerset County**



## The tourism sector is a major contributor to Somerset County's economy

The tourism sector sustains 6.1% of all private sector jobs and 3.3% of all private sector income in Somerset County

# Tourism's share of key local indicators

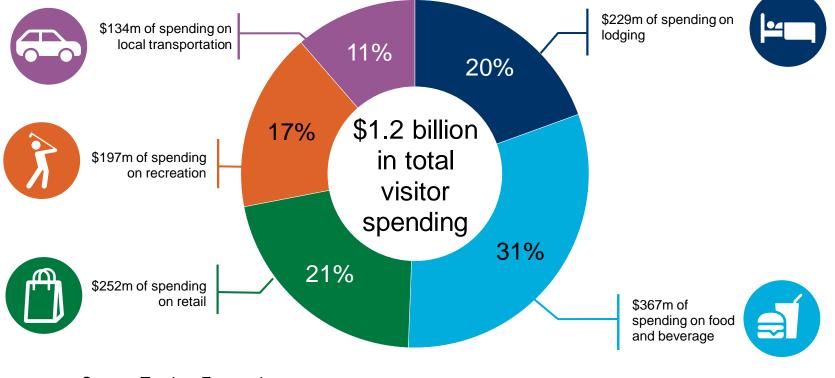


## Visitor spending in Somerset County

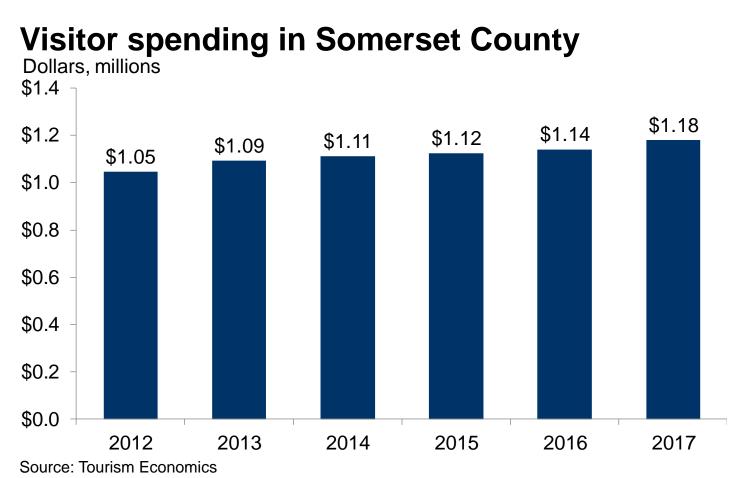
Visitors to Somerset County spent \$1.2 billion in 2017

# Somerset County visitor spending by sector, 2017

Dollars, millions and percent of total

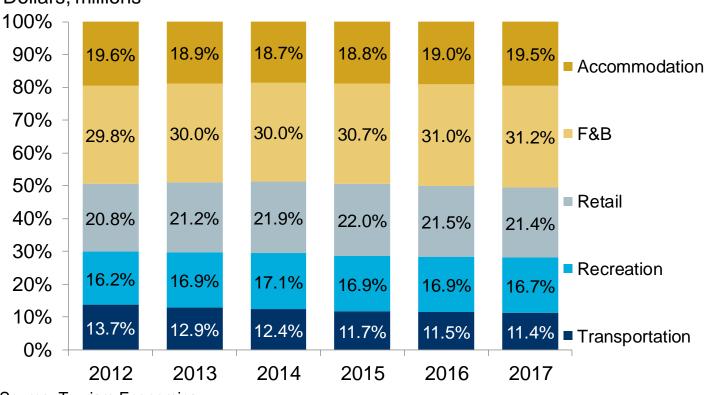


Visitor spending has been steadily<br/>increasingVisitor spending reached \$1.18 billion in<br/>2017, up from \$1.05 billion in 2012. A 13%<br/>increase in five years



Tourism spending is changing with	Low gasoline prices have reduced the
prices	share of spending on transportation over time

### Visitor spending by category in Somerset County Dollars, millions



Source: Tourism Economics

# 2) Detailed Results

# Tourism's Impact on business sales (1 of 2)

Tourism generated \$1.2 billion in direct sales and supported \$1.7 billion in total business sales

Tourism industry generated business sales, millions				
	Direct	Indirect	Induced	Total
Agriculture, Fishing, Mining	-	\$0.7	\$0.1	\$0.8
Construction and Utilities	-	\$9.6	\$3.3	\$12.8
Manufacturing	-	\$2.2	\$1.5	\$3.7
Wholesale Trade	-	\$15.2	\$12.6	\$27.7
Air Transport	-	\$0.0	\$0.0	\$0.1
Other Transport	\$36.2	\$16.8	\$3.8	\$56.8
Retail Trade	\$251.9	\$4.7	\$21.2	\$277.8
Gasoline Stations	\$76.1	\$0.2	\$0.6	\$76.8
Communications	-	\$20.5	\$11.4	\$31.9
Finance, Insurance and Real Estate	\$33.3	\$91.7	\$91.7	\$216.8
Business Services	-	\$87.5	\$20.4	\$108.0
Education and Health Care	-	\$0.8	\$38.2	\$39.1
Recreation and Entertainment	\$196.7	\$6.6	\$3.8	\$207.1
Lodging	\$217.9	\$0.1	\$0.0	\$218.1
Food & Beverage	\$367.4	\$5.3	\$16.6	\$389.3
Personal Services	-	\$8.2	\$11.5	\$19.7
Government	-	\$4.2	\$1.0	\$5.2
TOTAL	\$1,179.5	\$274.3	\$237.8	\$1,691.7

# **Tourism's Impact on business** sales (2 of 2)

#### Food & Beverage Retail Trade Lodging FIRE\* **Recreation and Entertainment** Direct **Business Services** Indirect Gasoline Stations Induced Other Transport Education and Health Care Communications Wholesale Trade Personal Services Construction and Utilities Government Manufacturing Agriculture, Fishing, Mining Air Transport \$0 \$100 \$200 \$300 \$400 \$500 \*Finance, insurance and real estate Dollars, millions

#### Tourism industry generated business sales, 2017

# Tourism's Impact on income (1 of 2)

Tourism generated \$477 million in direct income and supported \$737 million in total income

Tourism industry generated income, millions				ns
	Direct	Indirect	Induced	Total
Agriculture, Fishing, Mining	-	\$0.5	\$0.1	\$0.6
Construction and Utilities	-	\$5.2	\$1.7	\$6.9
Manufacturing	-	\$1.2	\$0.5	\$1.7
Wholesale Trade	-	\$9.0	\$7.5	\$16.5
Air Transport	-	-	-	-
Other Transport	\$13.1	\$9.2	\$2.1	\$24.4
Retail Trade	\$82.2	\$3.1	\$12.3	\$97.6
Gasoline Stations	-	\$0.1	\$0.4	\$0.5
Communications	-	\$10.8	\$4.7	\$15.5
Finance, Insurance and Real Estate	-	\$23.9	\$16.8	\$40.7
Business Services	-	\$64.9	\$15.2	\$80.1
Education and Health Care	-	\$0.7	\$30.4	\$31.1
Recreation and Entertainment	\$182.5	\$3.7	\$1.7	\$187.9
Lodging	\$55.1	-	-	\$55.1
Food & Beverage	\$144.3	\$3.8	\$9.3	\$157.4
Personal Services	-	\$5.9	\$10.8	\$16.7
Government	-	\$3.9	\$0.6	\$4.5
TOTAL	\$477.2	\$145.9	\$114.3	\$737.4

# **Tourism's Impact on income (2** of 2)

#### Recreation and Entertainment Food & Beverage Retail Trade **Business Services** Direct Lodging Indirect FIRE\* Induced Education and Health Care Other Transport Personal Services Wholesale Trade Communications Construction and Utilities Government Manufacturing **Gasoline Stations** Agriculture, Fishing, Mining Air Transport \$0 \$50 \$100 \$150 \$200

#### Tourism industry generated income, 2017

\*Finance, insurance and real estate Source: Tourism Economics

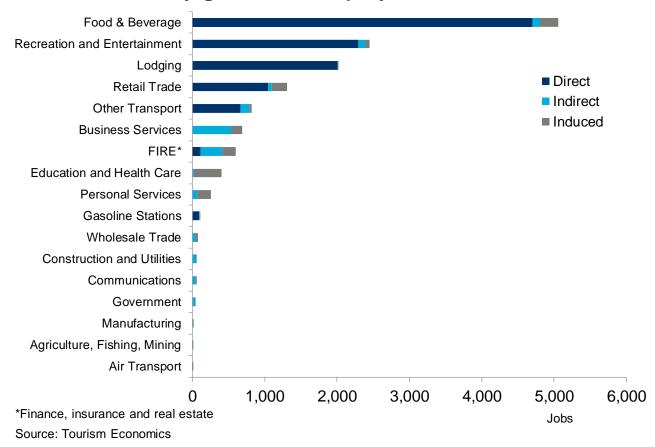
Dollars, millions

# Tourism's Impact on jobs (1 of 2)Tourism generated 11,240 jobsdirectly and supported 14,348 total<br/>jobs

Tourism industry generated employment				
	Direct	Indirect	Induced	Total
Agriculture, Fishing, Mining	-	5	1	6
Construction and Utilities	-	50	16	66
Manufacturing	-	8	2	10
Wholesale Trade	-	43	36	79
Air Transport	-	-	-	-
Other Transport	103	124	31	258
Retail Trade	1,250	51	219	1,520
Gasoline Stations	97	2	6	105
Communications	-	42	22	64
Finance, Insurance and Real Estate	111	310	190	611
Business Services	-	552	154	706
Education and Health Care	-	22	393	415
Recreation and Entertainment	2,763	104	51	2,918
Lodging	1,586	1	-	1,587
Food & Beverage	5,330	107	261	5,698
Personal Services	-	68	196	264
Government	-	36	5	41
TOTAL	11,240	1,525	1,583	14,348

## Tourism's Impact on jobs (2 of 2)

#### **Tourism industry generated employment, 2017**



# Tourism's Impact on taxes (2 of 2)

# Tourism supported \$71 million in local government revenue

#### Tourism supported tax revenue, millions

	Direct	Indirect/Induced	Total
Federal	\$88.9	\$50.9	\$139.8
Personal Income	\$35.8	\$19.6	\$55.4
Corporate	\$8.5	\$7.9	\$16.4
Indirect business	\$6.0	\$2.9	\$8.9
Social Security	\$38.6	\$20.5	\$59.1
State and Local	\$92.2	\$36.5	\$144.6
Sales	\$32.0	\$6.9	\$49.4
Bed Tax	\$9.9	\$6.7	\$16.6
Personal Income	\$10.9	\$4.3	\$16.9
Corporate	\$2.0	\$1.9	\$3.8
Social Insurance	\$0.9	\$0.4	\$1.3
Excise and Fees	\$3.8	\$1.9	\$5.8
Property	\$32.8	\$14.4	\$50.7
Total	\$181.1	\$87.4	\$284.4

Source: Tourism Economics

# Tourism supported tax revenues, millions

	Total
State Revenues	\$73.1
Sales	\$48.7
Bed Tax	-
Personal Income	\$16.9
Corporate	\$3.8
Social Security	\$1.3
Excise and Fees	\$2.4
Property	-
Local Govt. Revenues	\$71.4
Sales	\$0.7
Bed Tax	\$16.6
Personal Income	-
Corporate	-
Social Security	-
Excise and Fees	\$3.4
Property	\$50.7
Total	\$144.5

3) Methodology

## How tourism generates impact

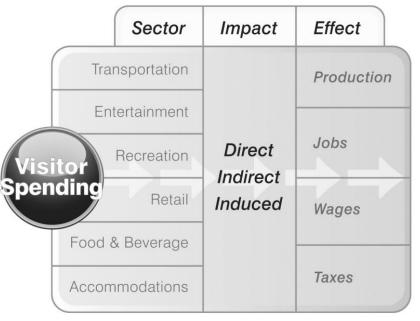
Tourism spending flows through the economy and generates economic benefit through multiple channels

Our analysis of tourism's impact on Somerset County starts with actual spending by tourists, but also considers the downstream effects of this injection of spending into the local economy. To determine the total economic impact of tourism in Somerset County, we input tourism spending into a model of the Somerset County's economy created in IMPLAN. This model calculates three distinct types of impact: direct, indirect, and induced.

- Travelers create direct economic value within a discreet group of sectors (e.g. recreation, transportation). This supports a relative proportion of jobs, wages, taxes, and GDP within each sector.
- Each directly affected sector also purchases goods and services as inputs (e.g. food wholesalers, utilities) into production. These impacts are called **indirect** impacts.
- Lastly, the **induced** impact is generated when employees whose wages are generated either directly or indirectly by tourism, spend those wages in the local economy.

The impacts on business sales, jobs, wages, and taxes are calculated for all three levels of impact.

# How tourism spending flows through the economy and generates economic benefits



### Illustrating the concepts

#### **Travel & Tourism Industry**

The direct effect of visitor spending

ACCOMMODATION CATERING, ENTERTAINMENT RECREATION, TRANSPORTATION &OTHER TRAVEL RELATED SERVICES

#### **Travel & Tourism Economic Impact**

The flow-through effect of T&T all demand across the economy

 Expands the focus to measure the overall impact of T&T on all sectors of the economy

PRINTING/PUBLISHING, UTILITIES FINANCIAL SERVICES, SANITATION SERVICES FURNISHINGS AND EQUIPMENT SUPPLIERS, SECURITY SERVICES, RENTAL CAR MANUFACTURING, TRANSPORTATION ADMINISTRATION, TOURISM PROMOTION, SHIP BUILDING, AIRCRAFT MANUFACTURING, RESORT DEVELOPMENT, GLASS PRODUCTS, IRON/STEEL

FOOD & BEVERAGE SUPPLY, RETAILERS BUSINESS SERVICES, WHOLESALERS, COMPUTERS, UTILITIES, MANUFACTURERS, HOUSING, PERSONAL SERVICES